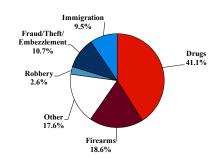
# District at a Glance

## **Northern District of Texas**

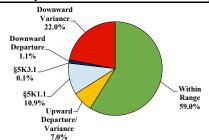
## Fiscal Year 2021



## Type of Crime



## Sentence Imposed Relative to the Guideline Range

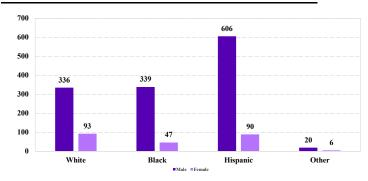


#### SENTENCING INFORMATION BY TYPE OF CRIME

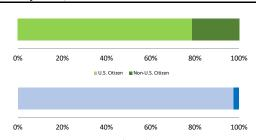
## **Number of Federal Offenders Over Time**



#### Race and Gender



## Citizenship, Guilty Pleas, and Trials



			Drug Trafficking	Firearms 288	Fraud/Theft /Embezzle 166	■ Plea ■ Trial		Money	
	TOTAL 1,549	Immigration 147				Robbery 40	Child Porn 53	Laundering 40	All Other 183
Mean Sentence (months)	84	29	115	58	32	133	134	80	88
Median Sentence (months)	60	24	105	46	24	119	120	57	27
IMPRISONMENT									
<b>Total Receiving Imprisonment</b>	1,482	147	624	284	136	40	53	39	159
Prison Only	1,481	147	623	284	136	40	53	39	159
Up to 12 Months	109	26	22	11	23	0	2	1	24
13 to 60 Months	651	108	167	177	95	10	6	21	67
61 to 120 Months	373	13	193	84	14	15	19	10	25
Over 120 Months	348	0	241	12	4	15	26	7	43
Prison and Alternatives	1	0	1	0	0	0	0	0	0
PROBATION									
<b>Total Receiving Probation</b>	67	0	8	4	30	0	0	1	24
Probation Only	60	0	8	1	28	0	0	1	22
Probation and Alternatives	7	0	0	3	2	0	0	0	2
FINE ONLY	0	0	0	0	0	0	0	0	0

Cases with indeterminable sentence terms are excluded from the calculation of the Mean Sentence or Median Sentence category. Sentences greater than 470 months and probation were included in the sentence average computations as 470 months and zero months, respectively. Cases in the Total Receiving Imprisonment, Total Receiving Probation, and Fine Only categories total 100 percent of all cases. Cases missing information required for a specific analysis were excluded from that analysis. Descriptions of variables used in this analysis are provided in Appendix A.