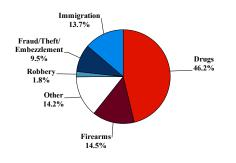
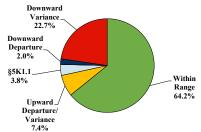
# **District at a Glance** Eastern District of Texas Fiscal Year 2021



#### **Type of Crime**

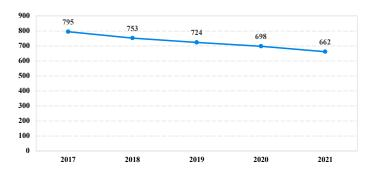


### Sentence Imposed Relative to the Guideline Range

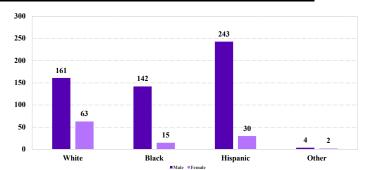


#### SENTENCING INFORMATION BY TYPE OF CRIME

#### Number of Federal Offenders Over Time



#### **Race and Gender**



#### Citizenship, Guilty Pleas, and Trials



## 0% 20% 40% 60% 80% 100%

			Drug		Fraud/Theft	Plea Trial		Money	
	TOTAL	Immigration	Trafficking	Firearms	/Embezzle	Robbery	Child Porn	Laundering	All Other
	662	91	306	96	63	12	16	22	56
Mean Sentence (months)	88	23	125	50	36	97	163	94	85
Median Sentence (months)	60	13	120	37	24	94	143	70	24
IMPRISONMENT									
<b>Total Receiving Imprisonment</b>	637	91	302	95	52	12	16	20	49
Prison Only	629	89	300	93	50	12	16	20	49
Up to 12 Months	67	40	8	2	10	0	0	0	7
13 to 60 Months	239	41	56	75	29	3	0	8	27
61 to 120 Months	148	8	100	11	9	7	5	5	3
Over 120 Months	175	0	136	5	2	2	11	7	12
Prison and Alternatives	8	2	2	2	2	0	0	0	0
PROBATION									
<b>Total Receiving Probation</b>	24	0	4	1	11	0	0	2	6
Probation Only	20	0	2	1	11	0	0	0	6
Probation and Alternatives	4	0	2	0	0	0	0	2	0
FINE ONLY	1	0	0	0	0	0	0	0	1

Cases with indeterminable sentence terms are excluded from the calculation of the Mean Sentence or Median Sentence category. Sentences greater than 470 months and probation were included in the sentence average computations as 470 months and zero months, respectively. Cases in the Total Receiving Imprisonment, Total Receiving Probation, and Fine Only categories total 100 percent of all cases. Cases missing information required for a specific analysis were excluded from that analysis. Descriptions of variables used in this analysis are provided in Appendix A.

SOURCE: U.S. Sentencing Commission, 2017 - 2021 Datafiles, USSCFY17 - USSCFY21.