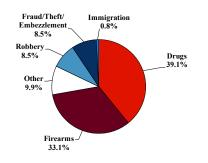
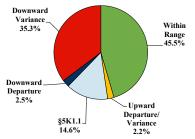
District at a Glance Western District of Tennessee Fiscal Year 2021



Type of Crime

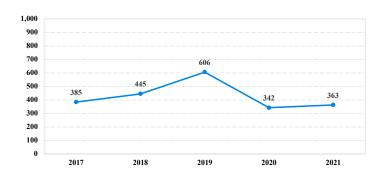


Sentence Imposed Relative to the Guideline Range

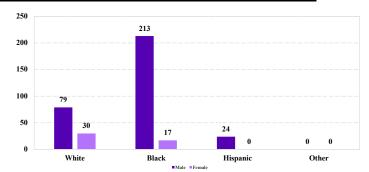


SENTENCING INFORMATION BY TYPE OF CRIME

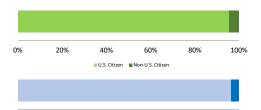
Number of Federal Offenders Over Time



Race and Gender



Citizenship, Guilty Pleas, and Trials



0%	20% 40%		60%	80%	100%
		- Die	Trial		

	TOTAL	Immigration	Drug Trafficking	Firearms	Fraud/Theft /Embezzle	Piea Inai		Money	
						Robbery	Child Porn	Laundering	All Other
	363	3	141	120	31	31	3	2	32
Mean Sentence (months)	81	12	87	59	18	177	241		97
Median Sentence (months)	60	14	78	50	10	144	240		35
IMPRISONMENT									
Total Receiving Imprisonment	348	3	138	118	23	31	3	2	30
Prison Only	331	3	132	116	16	31	3	2	28
Up to 12 Months	10	1	0	2	4	0	0	0	3
13 to 60 Months	149	2	51	71	9	3	0	1	12
61 to 120 Months	102	0	49	35	3	9	0	1	5
Over 120 Months	70	0	32	8	0	19	3	0	8
Prison and Alternatives	17	0	6	2	7	0	0	0	2
PROBATION									
Total Receiving Probation	15	0	3	2	8	0	0	0	2
Probation Only	9	0	0	2	5	0	0	0	2
Probation and Alternatives	6	0	3	0	3	0	0	0	0
FINE ONLY	0	0	0	0	0	0	0	0	0

Cases with indeterminable sentence terms are excluded from the calculation of the Mean Sentence or Median Sentence category. Sentences greater than 470 months and probation were included in the sentence average computations as 470 months and zero months, respectively. Cases in the Total Receiving Imprisonment, Total Receiving Probation, and Fine Only categories total 100 percent of all cases. Cases missing information required for a specific analysis were excluded from that analysis. Descriptions of variables used in this analysis are provided in Appendix A.

SOURCE: U.S. Sentencing Commission, 2017 - 2021 Datafiles, USSCFY17 - USSCFY21.