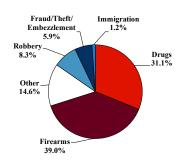
District at a Glance

Middle District of Tennessee

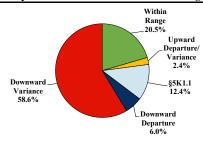
Fiscal Year 2021



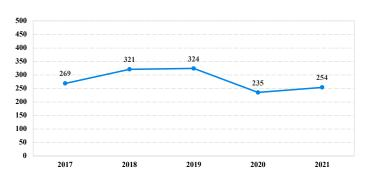
Type of Crime



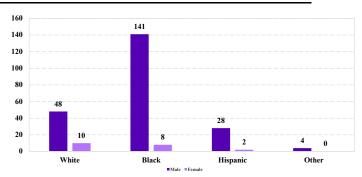
Sentence Imposed Relative to the Guideline Range



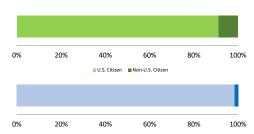
Number of Federal Offenders Over Time



Race and Gender



Citizenship, Guilty Pleas, and Trials



SENTENCING INFORMATION BY TYPE OF CRIME

SEIVIENCHI GIVIORMATIO	Drug			Fraud	Fraud/Theft	Theft ■Plea ■Trial		Money	
	TOTAL	Immigration		Firearms	/Embezzle	Robbery	Child Porn	Laundering	All Other
	254	3	79	99	15	21	1	3	33
Mean Sentence (months)	63	13	87	55	28	81		120	34
Median Sentence (months)	48	8	81	37	21	84		60	5
IMPRISONMENT									
Total Receiving Imprisonment	241	3	79	94	14	20	1	2	28
Prison Only	231	3	77	91	12	18	1	2	27
Up to 12 Months	28	2	4	7	2	0	0	0	13
13 to 60 Months	115	1	29	58	9	6	0	1	11
61 to 120 Months	57	0	29	17	1	9	0	0	1
Over 120 Months	31	0	15	9	0	3	1	1	2
Prison and Alternatives	10	0	2	3	2	2	0	0	1
PROBATION									
Total Receiving Probation	8	0	0	5	1	1	0	1	0
Probation Only	4	0	0	2	1	0	0	1	0
Probation and Alternatives	4	0	0	3	0	1	0	0	0
FINE ONLY	5	0	0	0	0	0	0	0	5

Cases with indeterminable sentence terms are excluded from the calculation of the Mean Sentence or Median Sentence category. Sentences greater than 470 months and probation were included in the sentence average computations as 470 months and zero months, respectively. Cases in the Total Receiving Imprisonment, Total Receiving Probation, and Fine Only categories total 100 percent of all cases. Cases missing information required for a specific analysis were excluded from that analysis. Descriptions of variables used in this analysis are provided in Appendix A.