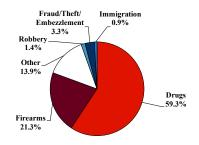
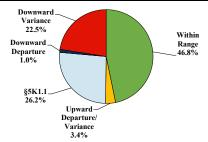
District at a Glance Eastern District of Tennessee Fiscal Year 2021



Type of Crime

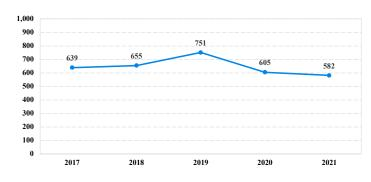


Sentence Imposed Relative to the Guideline Range

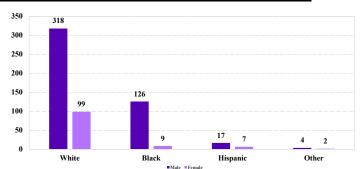


SENTENCING INFORMATION BY TYPE OF CRIME

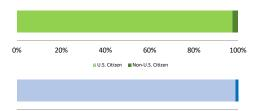
Number of Federal Offenders Over Time



Race and Gender



Citizenship, Guilty Pleas, and Trials



0%	20%	40%	60%	80%	100%

	TOTAL	Immigration	Drug Trafficking	Firearms	Fraud/Theft /Embezzle			Money	
						Robbery	Child Porn	Laundering	All Other
	582	5	343	124	19	8	11	30	42
Mean Sentence (months)	85	19	92	65	19	145	156	85	100
Median Sentence (months)	70	5	84	47	12	124	151	70	31
IMPRISONMENT									
Total Receiving Imprisonment	558	5	338	118	10	8	11	30	38
Prison Only	552	4	335	117	9	8	11	30	38
Up to 12 Months	27	2	9	6	0	0	0	2	8
13 to 60 Months	205	1	101	68	8	2	1	11	13
61 to 120 Months	187	1	136	28	1	2	3	10	6
Over 120 Months	133	0	89	15	0	4	7	7	11
Prison and Alternatives	6	1	3	1	1	0	0	0	0
PROBATION									
Total Receiving Probation	24	0	5	6	9	0	0	0	4
Probation Only	18	0	4	5	7	0	0	0	2
Probation and Alternatives	6	0	1	1	2	0	0	0	2
FINE ONLY	0	0	0	0	0	0	0	0	0

Cases with indeterminable sentence terms are excluded from the calculation of the Mean Sentence or Median Sentence category. Sentences greater than 470 months and probation were included in the sentence average computations as 470 months and zero months, respectively. Cases in the Total Receiving Imprisonment, Total Receiving Probation, and Fine Only categories total 100 percent of all cases. Cases missing information required for a specific analysis were excluded from that analysis. Descriptions of variables used in this analysis are provided in Appendix A.

SOURCE: U.S. Sentencing Commission, 2017 - 2021 Datafiles, USSCFY17 - USSCFY21.