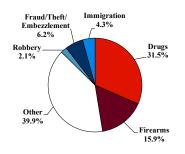
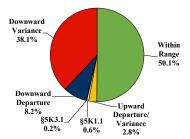
# **District at a Glance** District of South Dakota Fiscal Year 2021



## **Type of Crime**

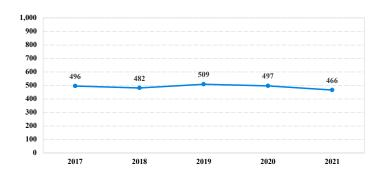


#### Sentence Imposed Relative to the Guideline Range

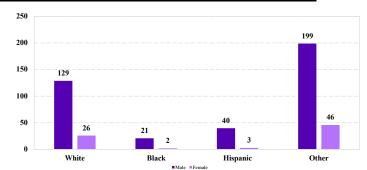


## SENTENCING INFORMATION BY TYPE OF CRIME

#### Number of Federal Offenders Over Time



#### **Race and Gender**



#### Citizenship, Guilty Pleas, and Trials



0%	20%	40%	60%	80%	100%
		Plos	Trial		

	TOTAL	Immigration	Drug Trafficking	Firearms	Fraud/Theft /Embezzle			Money	
						Robbery	<b>Child Porn</b>	Laundering	All Other
	466	20	143	74	29	10	21	2	167
Mean Sentence (months)	67	5	116	31	20	116	61		53
Median Sentence (months)	36	4	120	29	10	111	60		21
IMPRISONMENT									
<b>Total Receiving Imprisonment</b>	438	20	143	68	18	10	21	2	156
Prison Only	408	20	134	63	16	10	21	2	142
Up to 12 Months	72	17	6	8	3	0	2	0	36
13 to 60 Months	191	3	40	48	12	2	12	0	74
61 to 120 Months	71	0	37	7	1	4	6	1	15
Over 120 Months	74	0	51	0	0	4	1	1	17
Prison and Alternatives	30	0	9	5	2	0	0	0	14
PROBATION									
<b>Total Receiving Probation</b>	27	0	0	6	10	0	0	0	11
Probation Only	23	0	0	6	8	0	0	0	9
Probation and Alternatives	4	0	0	0	2	0	0	0	2
FINE ONLY	1	0	0	0	1	0	0	0	0

Cases with indeterminable sentence terms are excluded from the calculation of the Mean Sentence or Median Sentence category. Sentences greater than 470 months and probation were included in the sentence average computations as 470 months and zero months, respectively. Cases in the Total Receiving Imprisonment, Total Receiving Probation, and Fine Only categories total 100 percent of all cases. Cases missing information required for a specific analysis were excluded from that analysis. Descriptions of variables used in this analysis are provided in Appendix A.

SOURCE: U.S. Sentencing Commission, 2017 - 2021 Datafiles, USSCFY17 - USSCFY21.