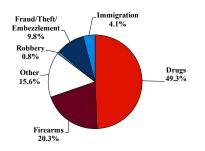
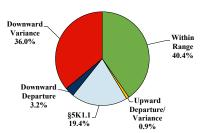
District at a Glance District of South Carolina Fiscal Year 2021



Type of Crime

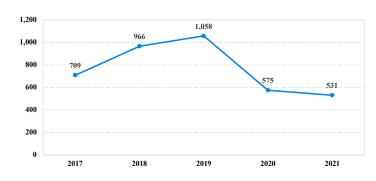


Sentence Imposed Relative to the Guideline Range

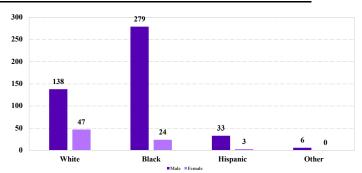


SENTENCING INFORMATION BY TYPE OF CRIME

Number of Federal Offenders Over Time



Race and Gender



Citizenship, Guilty Pleas, and Trials



0%	6 20%		60%	80%	100%
		- Plan	Trial		

		Immigration 22	Drug Trafficking 260	Firearms 108	Fraud/Theft /Embezzle 52	rica Illa		Money	
	TOTAL 531					Robbery 4	Child Porn 11	Laundering 15	All Other 59
Mean Sentence (months)	63	8	76	66	14	100	103	50	54
Median Sentence (months)	46	7	60	60	1	116	120	30	12
IMPRISONMENT									
Total Receiving Imprisonment	485	17	258	103	34	4	10	12	47
Prison Only	478	17	254	102	34	4	10	12	45
Up to 12 Months	83	11	32	6	13	0	2	4	15
13 to 60 Months	185	6	93	49	20	1	1	1	14
61 to 120 Months	139	0	87	35	1	1	2	5	8
Over 120 Months	71	0	42	12	0	2	5	2	8
Prison and Alternatives	7	0	4	1	0	0	0	0	2
PROBATION									
Total Receiving Probation	46	5	2	5	18	0	1	3	12
Probation Only	33	2	2	5	15	0	1	3	5
Probation and Alternatives	13	3	0	0	3	0	0	0	7
FINE ONLY	0	0	0	0	0	0	0	0	0

Cases with indeterminable sentence terms are excluded from the calculation of the Mean Sentence or Median Sentence category. Sentences greater than 470 months and probation were included in the sentence average computations as 470 months and zero months, respectively. Cases in the Total Receiving Imprisonment, Total Receiving Probation, and Fine Only categories total 100 percent of all cases. Cases missing information required for a specific analysis were excluded from that analysis. Descriptions of variables used in this analysis are provided in Appendix A.

SOURCE: U.S. Sentencing Commission, 2017 - 2021 Datafiles, USSCFY17 - USSCFY21.