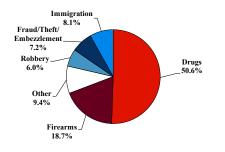
District at a Glance Puerto Rico

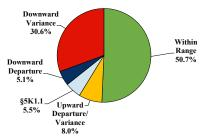
Fiscal Year 2021

-

Type of Crime

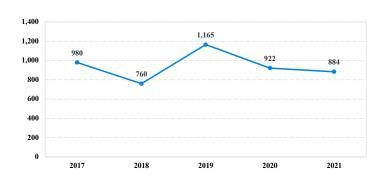


Sentence Imposed Relative to the Guideline Range

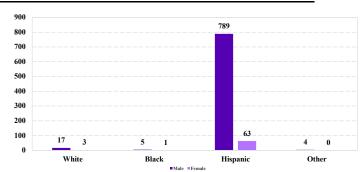


SENTENCING INFORMATION BY TYPE OF CRIME

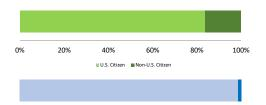
Number of Federal Offenders Over Time



Race and Gender



Citizenship, Guilty Pleas, and Trials



	/TL-£4	Plea	a 📕 Trial	M		
0%	20%	40%	60%	80%	100%	

			Drug		Fraud/Theft			Money	
	TOTAL	Immigration	Trafficking	Firearms	/Embezzle	Robbery	Child Porn	Laundering	All Other
	884	72	446	165	64	53	8	20	56
Mean Sentence (months)	55	9	69	35	6	112	63	27	73
Median Sentence (months)	46	7	63	30	0	102	63	11	24
IMPRISONMENT									
Total Receiving Imprisonment	778	60	431	157	19	51	7	13	40
Prison Only	759	60	422	151	15	51	7	13	40
Up to 12 Months	88	34	28	12	3	1	0	3	7
13 to 60 Months	356	26	168	124	11	4	3	8	12
61 to 120 Months	256	0	199	13	1	29	3	0	11
Over 120 Months	59	0	27	2	0	17	1	2	10
Prison and Alternatives	19	0	9	6	4	0	0	0	0
PROBATION									
Total Receiving Probation	106	12	15	8	45	2	1	7	16
Probation Only	98	12	12	8	44	2	1	5	14
Probation and Alternatives	8	0	3	0	1	0	0	2	2
FINE ONLY	0	0	0	0	0	0	0	0	0

Cases with indeterminable sentence terms are excluded from the calculation of the Mean Sentence or Median Sentence category. Sentences greater than 470 months and probation were included in the sentence average computations as 470 months and zero months, respectively. Cases in the Total Receiving Imprisonment, Total Receiving Probation, and Fine Only categories total 100 percent of all cases. Cases missing information required for a specific analysis were excluded from that analysis. Descriptions of variables used in this analysis are provided in Appendix A.

SOURCE: U.S. Sentencing Commission, 2017 - 2021 Datafiles, USSCFY17 - USSCFY21.