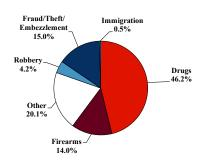
# District at a Glance

# Western District of Pennsylvania

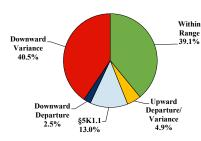
# Fiscal Year 2021



Type of Crime

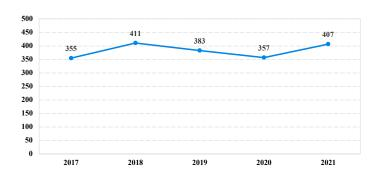


### Sentence Imposed Relative to the Guideline Range

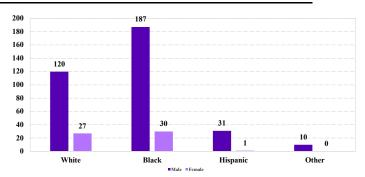


#### SENTENCING INFORMATION BY TYPE OF CRIME

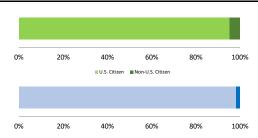
## **Number of Federal Offenders Over Time**



#### Race and Gender



### Citizenship, Guilty Pleas, and Trials



			Drug		Fraud/Theft	Piea Iriai		Money	
_	TOTAL	Immigration	Trafficking	Firearms	/Embezzle	Robbery	Child Porn	Laundering	All Other
	407	2	187	57	61	17	19	15	49
Mean Sentence (months)	48		55	40	19	62	88	35	49
Median Sentence (months)	30		40	30	12	48	72	20	12
IMPRISONMENT									
<b>Total Receiving Imprisonment</b>	338	2	161	49	40	17	19	10	40
Prison Only	325	2	154	48	38	17	19	10	37
Up to 12 Months	46	2	15	5	9	2	0	1	12
13 to 60 Months	168	0	78	27	27	8	8	6	14
61 to 120 Months	80	0	44	15	2	5	7	2	5
Over 120 Months	31	0	17	1	0	2	4	1	6
Prison and Alternatives	13	0	7	1	2	0	0	0	3
PROBATION									
<b>Total Receiving Probation</b>	69	0	26	8	21	0	0	5	9
Probation Only	43	0	19	7	7	0	0	4	6
Probation and Alternatives	26	0	7	1	14	0	0	1	3
FINE ONLY	0	0	0	0	0	0	0	0	0

Cases with indeterminable sentence terms are excluded from the calculation of the Mean Sentence or Median Sentence category. Sentences greater than 470 months and probation were included in the sentence average computations as 470 months and zero months, respectively. Cases in the Total Receiving Imprisonment, Total Receiving Probation, and Fine Only categories total 100 percent of all cases. Cases missing information required for a specific analysis were excluded from that analysis. Descriptions of variables used in this analysis are provided in Appendix A.