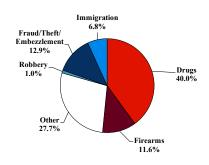
District at a Glance

Middle District of Pennsylvania

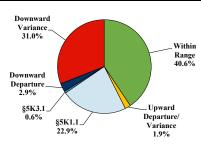
Fiscal Year 2021



Type of Crime

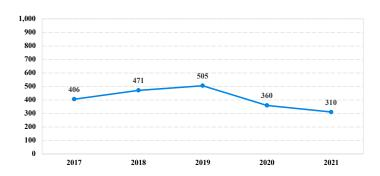


Sentence Imposed Relative to the Guideline Range

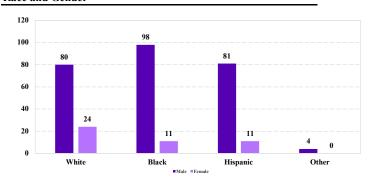


SENTENCING INFORMATION BY TYPE OF CRIME

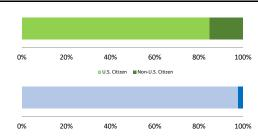
Number of Federal Offenders Over Time



Race and Gender



Citizenship, Guilty Pleas, and Trials



			Drug		Fraud/Theft	Plea Inai		Money	
_	TOTAL	Immigration	Trafficking	Firearms	/Embezzle	Robbery	Child Porn	Laundering	All Other
	310	21	123	36	40	3	9	2	76
Mean Sentence (months)	66	12	80	71	23	89	165		67
Median Sentence (months)	37	1	69	60	12	84	135		18
IMPRISONMENT									
Total Receiving Imprisonment	274	21	114	33	29	3	9	2	63
Prison Only	268	21	112	32	27	3	9	2	62
Up to 12 Months	49	16	10	3	5	0	0	0	15
13 to 60 Months	105	4	34	19	19	1	1	2	25
61 to 120 Months	59	1	43	2	2	1	3	0	7
Over 120 Months	55	0	25	8	1	1	5	0	15
Prison and Alternatives	6	0	2	1	2	0	0	0	1
PROBATION									
Total Receiving Probation	36	0	9	3	11	0	0	0	13
Probation Only	29	0	5	3	10	0	0	0	11
Probation and Alternatives	7	0	4	0	1	0	0	0	2
FINE ONLY	0	0	0	0	0	0	0	0	0

Cases with indeterminable sentence terms are excluded from the calculation of the Mean Sentence or Median Sentence category. Sentences greater than 470 months and probation were included in the sentence average computations as 470 months and zero months, respectively. Cases in the Total Receiving Imprisonment, Total Receiving Probation, and Fine Only categories total 100 percent of all cases. Cases missing information required for a specific analysis were excluded from that analysis. Descriptions of variables used in this analysis are provided in Appendix A.