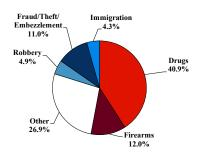
District at a Glance

District of Oregon

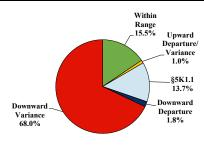
Fiscal Year 2021



Type of Crime

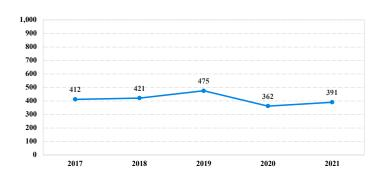


Sentence Imposed Relative to the Guideline Range

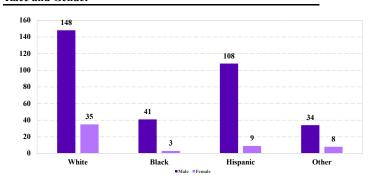


SENTENCING INFORMATION BY TYPE OF CRIME

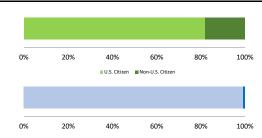
Number of Federal Offenders Over Time



Race and Gender



Citizenship, Guilty Pleas, and Trials



			Drug		Fraud/Theft	■Plea ■Trial		Money	
_	TOTAL	Immigration	Trafficking	Firearms	/Embezzle	Robbery	Child Porn	Laundering	All Other
	391	17	154	47	43	19	16	13	82
Mean Sentence (months)	36	8	45	30	14	68	45	62	27
Median Sentence (months)	19	6	30	27	4	71	48	46	6
IMPRISONMENT									
Total Receiving Imprisonment	323	17	145	39	23	17	15	13	54
Prison Only	315	17	141	38	22	16	15	13	53
Up to 12 Months	79	13	31	6	7	1	0	1	20
13 to 60 Months	163	4	70	28	14	4	11	8	24
61 to 120 Months	56	0	32	4	1	9	4	2	4
Over 120 Months	17	0	8	0	0	2	0	2	5
Prison and Alternatives	8	0	4	1	1	1	0	0	1
PROBATION									
Total Receiving Probation	68	0	9	8	20	2	1	0	28
Probation Only	52	0	6	4	18	1	1	0	22
Probation and Alternatives	16	0	3	4	2	1	0	0	6
FINE ONLY	0	0	0	0	0	0	0	0	0

Cases with indeterminable sentence terms are excluded from the calculation of the Mean Sentence or Median Sentence category. Sentences greater than 470 months and probation were included in the sentence average computations as 470 months and zero months, respectively. Cases in the Total Receiving Imprisonment, Total Receiving Probation, and Fine Only categories total 100 percent of all cases. Cases missing information required for a specific analysis were excluded from that analysis. Descriptions of variables used in this analysis are provided in Appendix A.