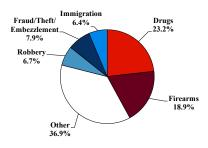
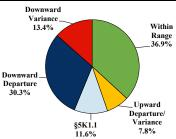
District at a Glance Northern District of Oklahoma Fiscal Year 2021



Type of Crime

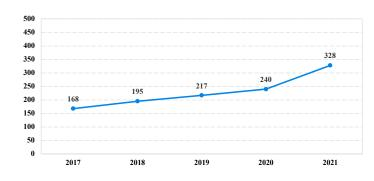


Sentence Imposed Relative to the Guideline Range

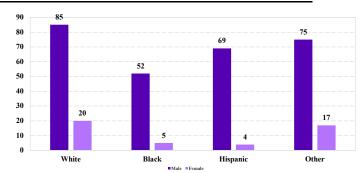


SENTENCING INFORMATION BY TYPE OF CRIME

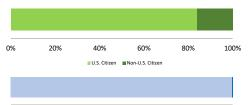
Number of Federal Offenders Over Time



Race and Gender



Citizenship, Guilty Pleas, and Trials



0%	20%	40%	60%	80%	100%
		Please	Trial		

			Drug		Fraud/Theft	Pied Tildi		Money	
	TOTAL	Immigration	Trafficking	Firearms	/Embezzle	Robbery	Child Porn	Laundering	All Other
	328	21	74	62	26	22	13	9	101
Mean Sentence (months)	56	13	73	32	11	64	104	37	73
Median Sentence (months)	30	6	68	27	7	52	84	33	30
IMPRISONMENT									
Total Receiving Imprisonment	278	21	62	51	18	20	13	9	84
Prison Only	266	21	61	50	15	20	11	7	81
Up to 12 Months	48	12	4	5	6	2	0	1	18
13 to 60 Months	124	9	18	37	9	9	2	5	35
61 to 120 Months	60	0	30	8	0	7	5	1	9
Over 120 Months	34	0	9	0	0	2	4	0	19
Prison and Alternatives	12	0	1	1	3	0	2	2	3
PROBATION									
Total Receiving Probation	48	0	12	11	7	2	0	0	16
Probation Only	35	0	7	9	6	2	0	0	11
Probation and Alternatives	13	0	5	2	1	0	0	0	5
FINE ONLY	2	0	0	0	1	0	0	0	1

Cases with indeterminable sentence terms are excluded from the calculation of the Mean Sentence or Median Sentence category. Sentences greater than 470 months and probation were included in the sentence average computations as 470 months and zero months, respectively. Cases in the Total Receiving Imprisonment, Total Receiving Probation, and Fine Only categories total 100 percent of all cases. Cases missing information required for a specific analysis were excluded from that analysis. Descriptions of variables used in this analysis are provided in Appendix A.

SOURCE: U.S. Sentencing Commission, 2017 - 2021 Datafiles, USSCFY17 - USSCFY21.