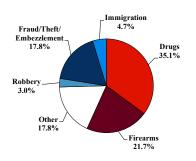
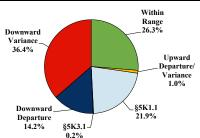
# **District at a Glance** Southern District of Ohio Fiscal Year 2021



## **Type of Crime**

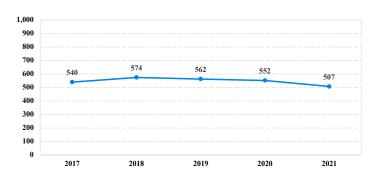


## Sentence Imposed Relative to the Guideline Range

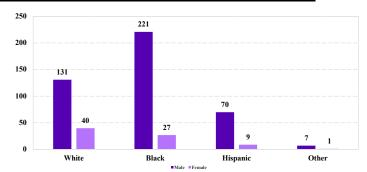


#### SENTENCING INFORMATION BY TYPE OF CRIME

## Number of Federal Offenders Over Time



#### **Race and Gender**



### Citizenship, Guilty Pleas, and Trials



0%	6 20%	40%	60%	80%	100%						

			Drug		Fraud/Theft	Piea Iriai		Money	
	TOTAL 507	Immigration 24	Trafficking 178	Firearms 110	/Embezzle 90	Robbery 15	Child Porn 12	Laundering 17	All Other 61
Mean Sentence (months)	51	8	54	30	6	106	106	87	126
Median Sentence (months)	30	6	48	30	0	90	105	72	46
IMPRISONMENT									
<b>Total Receiving Imprisonment</b>	407	20	165	97	32	15	12	17	49
Prison Only	391	20	159	93	27	15	12	17	48
Up to 12 Months	61	14	21	9	9	0	0	2	6
13 to 60 Months	207	6	79	80	18	2	2	5	15
61 to 120 Months	76	0	49	3	0	9	6	5	4
Over 120 Months	47	0	10	1	0	4	4	5	23
Prison and Alternatives	16	0	6	4	5	0	0	0	1
PROBATION									
<b>Total Receiving Probation</b>	100	4	13	13	58	0	0	0	12
Probation Only	78	2	12	9	47	0	0	0	8
Probation and Alternatives	22	2	1	4	11	0	0	0	4
FINE ONLY	0	0	0	0	0	0	0	0	0

Cases with indeterminable sentence terms are excluded from the calculation of the Mean Sentence or Median Sentence category. Sentences greater than 470 months and probation were included in the sentence average computations as 470 months and zero months, respectively. Cases in the Total Receiving Imprisonment, Total Receiving Probation, and Fine Only categories total 100 percent of all cases. Cases missing information required for a specific analysis were excluded from that analysis. Descriptions of variables used in this analysis are provided in Appendix A.

SOURCE: U.S. Sentencing Commission, 2017 - 2021 Datafiles, USSCFY17 - USSCFY21.