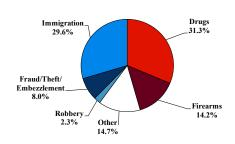
District at a Glance

National

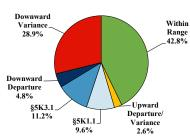
Fiscal Year 2021



Type of Crime

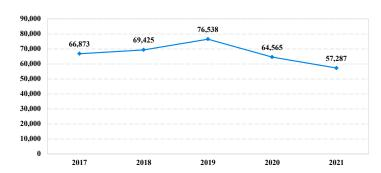


Sentence Imposed Relative to the Guideline Range

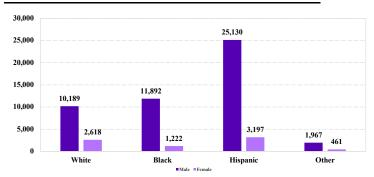


SENTENCING INFORMATION BY TYPE OF CRIME

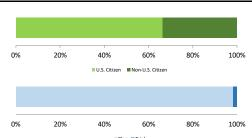
Number of Federal Offenders Over Time



Race and Gender



Citizenship, Guilty Pleas, and Trials



			Drug		Fraud/Theft	Piea Inai		Money	
_	TOTAL	Immigration	Trafficking	Firearms	/Embezzle	Robbery	Child Porn	Laundering	All Other
	57,287	16,937	17,608	8,151	4,571	1,300	1,215	1,028	6,477
Mean Sentence (months)	48	13	74	48	20	104	108	57	63
Median Sentence (months)	24	8	60	37	12	90	90	30	15
IMPRISONMENT									
Total Receiving Imprisonment	52,301	16,164	16,990	7,676	3,202	1,275	1,199	908	4,887
Prison Only	50,648	15,897	16,307	7,515	2,982	1,245	1,179	867	4,656
Up to 12 Months	13,306	9,091	1,311	567	889	31	21	147	1,249
13 to 60 Months	23,318	6,628	7,023	4,941	1,771	346	325	413	1,871
61 to 120 Months	8,709	170	5,023	1,659	256	477	463	168	493
Over 120 Months	5,315	8	2,950	348	66	391	370	139	1,043
Prison and Alternatives	1,653	267	683	161	220	30	20	41	231
PROBATION									
Total Receiving Probation	4,576	772	618	473	1,315	25	16	120	1,237
Probation Only	3,527	573	450	370	1,014	20	12	88	1,000
Probation and Alternatives	1,049	199	168	103	301	5	4	32	237
FINE ONLY	410	1	0	2	54	0	0	0	353

Cases with indeterminable sentence terms are excluded from the calculation of the Mean Sentence or Median Sentence category. Sentences greater than 470 months and probation were included in the sentence average computations as 470 months and zero months, respectively. Cases in the Total Receiving Imprisonment, Total Receiving Probation, and Fine Only categories total 100 percent of all cases. Cases missing information required for a specific analysis were excluded from that analysis. Descriptions of variables used in this analysis are provided in Appendix A.