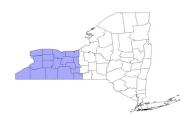
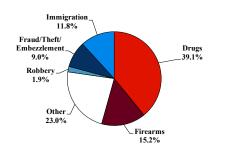
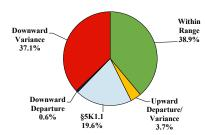
District at a Glance Western District of New York Fiscal Year 2021



Type of Crime

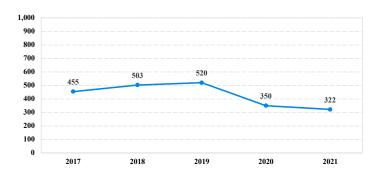


Sentence Imposed Relative to the Guideline Range

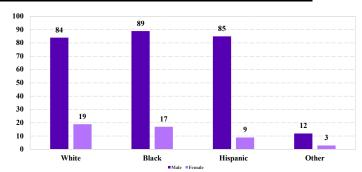


SENTENCING INFORMATION BY TYPE OF CRIME

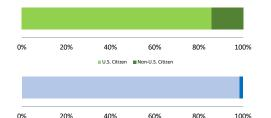
Number of Federal Offenders Over Time



Race and Gender



Citizenship, Guilty Pleas, and Trials



			Drug		Fraud/Theft	Plea Trial		Money	
	TOTAL	Immigration	Trafficking	Firearms	/Embezzle	Robbery	Child Porn	Laundering	All Other
	322	38	125	49	29	6	17	4	54
Mean Sentence (months)	60	5	69	45	18	116	97	32	100
Median Sentence (months)	36	2	52	36	6	80	84	4	39
IMPRISONMENT									
Total Receiving Imprisonment	290	35	120	46	16	6	17	3	47
Prison Only	273	33	109	45	16	6	16	3	45
Up to 12 Months	66	28	12	10	4	0	1	2	9
13 to 60 Months	103	5	46	25	10	1	3	0	13
61 to 120 Months	57	0	32	7	2	3	6	1	6
Over 120 Months	47	0	19	3	0	2	6	0	17
Prison and Alternatives	17	2	11	1	0	0	1	0	2
PROBATION									
Total Receiving Probation	29	3	5	3	11	0	0	1	6
Probation Only	24	3	5	3	7	0	0	1	5
Probation and Alternatives	5	0	0	0	4	0	0	0	1
FINE ONLY	3	0	0	0	2	0	0	0	1

Cases with indeterminable sentence terms are excluded from the calculation of the Mean Sentence or Median Sentence category. Sentences greater than 470 months and probation were included in the sentence average computations as 470 months and zero months, respectively. Cases in the Total Receiving Imprisonment, Total Receiving Probation, and Fine Only categories total 100 percent of all cases. Cases missing information required for a specific analysis were excluded from that analysis. Descriptions of variables used in this analysis are provided in Appendix A.

SOURCE: U.S. Sentencing Commission, 2017 - 2021 Datafiles, USSCFY17 - USSCFY21.