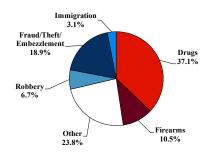
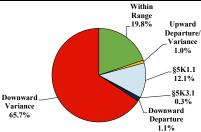
District at a Glance Southern District of New York Fiscal Year 2021



Type of Crime

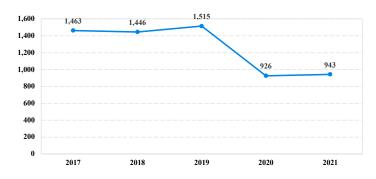


Sentence Imposed Relative to the Guideline Range

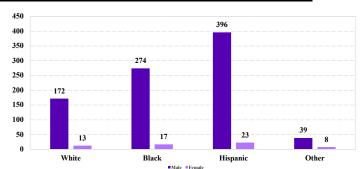


SENTENCING INFORMATION BY TYPE OF CRIME

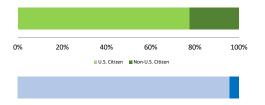
Number of Federal Offenders Over Time



Race and Gender



Citizenship, Guilty Pleas, and Trials



0%	20%	40%	60%	80%	100%
		Die	Trial		

		Immigration	Drug Trafficking	Firearms	Fraud/Theft /Embezzle	Fied Tital		Money	
	TOTAL					Robbery	Child Porn	Laundering	All Other
	943	29	344	99	178	63	12	56	162
Mean Sentence (months)	48	13	53	39	20	65	64	23	83
Median Sentence (months)	30	5	46	36	12	60	60	9	41
IMPRISONMENT									
Total Receiving Imprisonment	895	27	333	98	164	63	11	56	143
Prison Only	852	25	317	92	156	60	10	55	137
Up to 12 Months	221	14	65	13	63	6	1	29	30
13 to 60 Months	401	10	143	64	84	24	4	20	52
61 to 120 Months	152	1	78	14	7	24	4	4	20
Over 120 Months	78	0	31	1	2	6	1	2	35
Prison and Alternatives	43	2	16	6	8	3	1	1	6
PROBATION									
Total Receiving Probation	45	2	11	1	14	0	1	0	16
Probation Only	31	1	6	0	13	0	1	0	10
Probation and Alternatives	14	1	5	1	1	0	0	0	6
FINE ONLY	3	0	0	0	0	0	0	0	3

Cases with indeterminable sentence terms are excluded from the calculation of the Mean Sentence or Median Sentence category. Sentences greater than 470 months and probation were included in the sentence average computations as 470 months and zero months, respectively. Cases in the Total Receiving Imprisonment, Total Receiving Probation, and Fine Only categories total 100 percent of all cases. Cases missing information required for a specific analysis were excluded from that analysis. Descriptions of variables used in this analysis are provided in Appendix A.

SOURCE: U.S. Sentencing Commission, 2017 - 2021 Datafiles, USSCFY17 - USSCFY21.