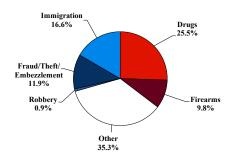
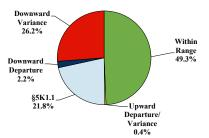
# **District at a Glance** Northern District of New York Fiscal Year 2021



#### **Type of Crime**

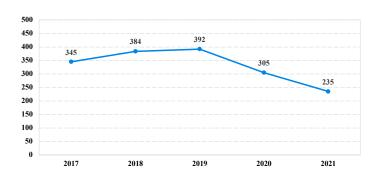


#### Sentence Imposed Relative to the Guideline Range

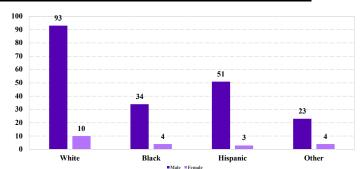


### SENTENCING INFORMATION BY TYPE OF CRIME

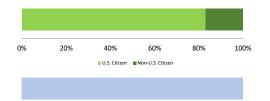
### Number of Federal Offenders Over Time



#### **Race and Gender**



#### Citizenship, Guilty Pleas, and Trials



## 0% 20% 40% 60% 80% 100%

			Drug		Fraud/Theft	Plea Trial		Money	
	TOTAL	Immigration	Trafficking	Firearms	/Embezzle	Robbery	Child Porn	Laundering	All Other
	235	39	60	23	28	2	11	8	64
Mean Sentence (months)	55	18	50	44	8		162	49	83
Median Sentence (months)	30	8	40	39	0		151	45	18
IMPRISONMENT									
<b>Total Receiving Imprisonment</b>	196	39	60	22	8	2	11	8	46
Prison Only	195	39	60	22	7	2	11	8	46
Up to 12 Months	45	20	11	0	4	0	0	0	10
13 to 60 Months	92	19	32	17	2	0	0	6	16
61 to 120 Months	24	0	14	5	0	0	1	2	2
Over 120 Months	34	0	3	0	1	2	10	0	18
Prison and Alternatives	1	0	0	0	1	0	0	0	0
PROBATION									
<b>Total Receiving Probation</b>	36	0	0	1	18	0	0	0	17
Probation Only	35	0	0	1	17	0	0	0	17
Probation and Alternatives	1	0	0	0	1	0	0	0	0
FINE ONLY	3	0	0	0	2	0	0	0	1

Cases with indeterminable sentence terms are excluded from the calculation of the Mean Sentence or Median Sentence category. Sentences greater than 470 months and probation were included in the sentence average computations as 470 months and zero months, respectively. Cases in the Total Receiving Imprisonment, Total Receiving Probation, and Fine Only categories total 100 percent of all cases. Cases missing information required for a specific analysis were excluded from that analysis. Descriptions of variables used in this analysis are provided in Appendix A.

SOURCE: U.S. Sentencing Commission, 2017 - 2021 Datafiles, USSCFY17 - USSCFY21.