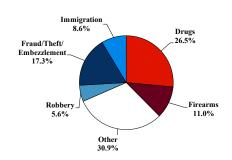
District at a Glance

Eastern District of New York

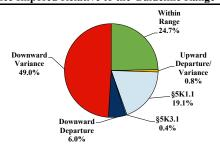
Fiscal Year 2021



Type of Crime

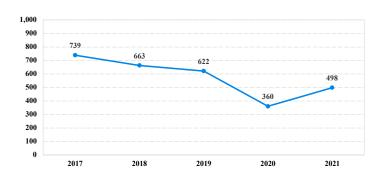


Sentence Imposed Relative to the Guideline Range

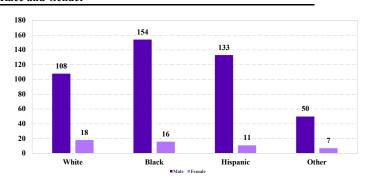


SENTENCING INFORMATION BY TYPE OF CRIME

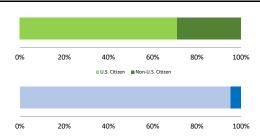
Number of Federal Offenders Over Time



Race and Gender



Citizenship, Guilty Pleas, and Trials



			Drug		Fraud/Theft	■Plea ■Trial		Money	
_	TOTAL	Immigration	Trafficking	Firearms	/Embezzle	Robbery	Child Porn	Laundering	All Other
	498	43	132	55	86	28	9	28	117
Mean Sentence (months)	39	14	40	25	12	77	40	18	67
Median Sentence (months)	12	12	22	21	4	65	48	6	16
IMPRISONMENT									
Total Receiving Imprisonment	423	42	124	44	60	27	8	23	95
Prison Only	397	42	120	41	53	26	7	23	85
Up to 12 Months	135	17	42	7	29	5	1	12	22
13 to 60 Months	177	25	46	31	22	7	6	9	31
61 to 120 Months	50	0	23	3	1	8	0	2	13
Over 120 Months	35	0	9	0	1	6	0	0	19
Prison and Alternatives	26	0	4	3	7	1	1	0	10
PROBATION									
Total Receiving Probation	75	1	8	11	26	1	1	5	22
Probation Only	69	1	8	9	24	1	1	4	21
Probation and Alternatives	6	0	0	2	2	0	0	1	1
FINE ONLY	0	0	0	0	0	0	0	0	0

Cases with indeterminable sentence terms are excluded from the calculation of the Mean Sentence or Median Sentence category. Sentences greater than 470 months and probation were included in the sentence average computations as 470 months and zero months, respectively. Cases in the Total Receiving Imprisonment, Total Receiving Probation, and Fine Only categories total 100 percent of all cases. Cases missing information required for a specific analysis were excluded from that analysis. Descriptions of variables used in this analysis are provided in Appendix A.