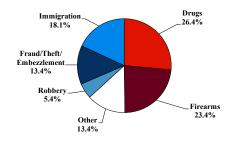
District at a Glance

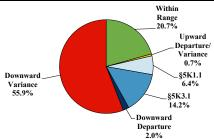
District of Nevada Fiscal Year 2021



Type of Crime

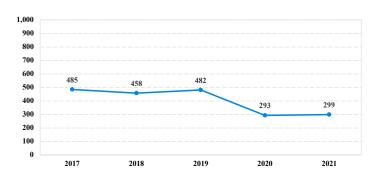


Sentence Imposed Relative to the Guideline Range

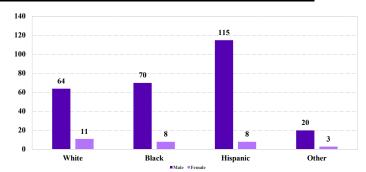


SENTENCING INFORMATION BY TYPE OF CRIME

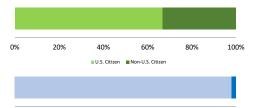
Number of Federal Offenders Over Time



Race and Gender



Citizenship, Guilty Pleas, and Trials



0%	20%	40%	60%	80%	100%						
Plea Trial											

	TOTAL	Immigration	Drug Trafficking	Firearms	Fraud/Theft /Embezzle	Piea Triai		Money	
						Robbery	Child Porn	Laundering	All Other
	299	54	79	70	40	16	9	3	28
Mean Sentence (months)	39	15	62	20	32	83	82	28	45
Median Sentence (months)	24	9	60	15	14	54	70	24	12
IMPRISONMENT									
Total Receiving Imprisonment	258	49	74	59	29	16	9	3	19
Prison Only	242	48	69	56	27	15	9	2	16
Up to 12 Months	54	24	6	16	5	1	0	1	1
13 to 60 Months	128	23	29	40	14	7	3	1	11
61 to 120 Months	46	1	29	0	8	2	5	0	1
Over 120 Months	14	0	5	0	0	5	1	0	3
Prison and Alternatives	16	1	5	3	2	1	0	1	3
PROBATION									
Total Receiving Probation	39	5	5	11	9	0	0	0	9
Probation Only	23	5	3	6	5	0	0	0	4
Probation and Alternatives	16	0	2	5	4	0	0	0	5
FINE ONLY	2	0	0	0	2	0	0	0	0

Cases with indeterminable sentence terms are excluded from the calculation of the Mean Sentence or Median Sentence category. Sentences greater than 470 months and probation were included in the sentence average computations as 470 months and zero months, respectively. Cases in the Total Receiving Imprisonment, Total Receiving Probation, and Fine Only categories total 100 percent of all cases. Cases missing information required for a specific analysis were excluded from that analysis. Descriptions of variables used in this analysis are provided in Appendix A.

SOURCE: U.S. Sentencing Commission, 2017 - 2021 Datafiles, USSCFY17 - USSCFY21.