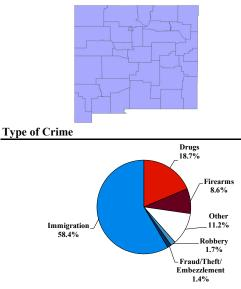
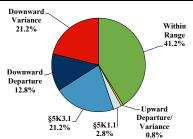
District at a Glance District of New Mexico

Fiscal Year 2021

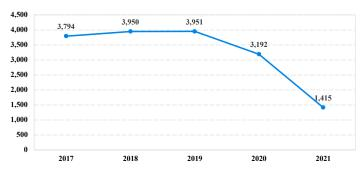


Sentence Imposed Relative to the Guideline Range

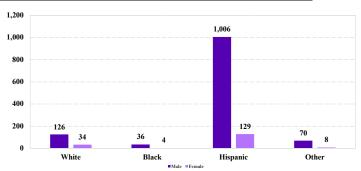


SENTENCING INFORMATION BY TYPE OF CRIME

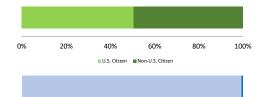
Number of Federal Offenders Over Time



Race and Gender



Citizenship, Guilty Pleas, and Trials



0%	20% 40%		60%	80%	100%						
- Dies - Trial											

			Drug		Fraud/Theft	Piea Triai		Money	
	TOTAL	Immigration	Trafficking	Firearms	/Embezzle	Robbery	Child Porn	Laundering	All Other
	1,415	827	260	122	20	24	4	4	154
Mean Sentence (months)	32	11	62	45	19	110	107	204	69
Median Sentence (months)	15	8	53	33	13	84	121	150	30
IMPRISONMENT									
Total Receiving Imprisonment	1,392	818	260	121	18	24	4	4	143
Prison Only	1,267	794	224	104	16	15	4	4	106
Up to 12 Months	559	491	29	15	5	1	0	0	18
13 to 60 Months	537	300	106	66	10	5	1	1	48
61 to 120 Months	116	3	65	19	1	2	1	1	24
Over 120 Months	55	0	24	4	0	7	2	2	16
Prison and Alternatives	125	24	36	17	2	9	0	0	37
PROBATION									
Total Receiving Probation	23	9	0	1	2	0	0	0	11
Probation Only	20	8	0	1	2	0	0	0	9
Probation and Alternatives	3	1	0	0	0	0	0	0	2
FINE ONLY	0	0	0	0	0	0	0	0	0

Cases with indeterminable sentence terms are excluded from the calculation of the Mean Sentence or Median Sentence category. Sentences greater than 470 months and probation were included in the sentence average computations as 470 months and zero months, respectively. Cases in the Total Receiving Imprisonment, Total Receiving Probation, and Fine Only categories total 100 percent of all cases. Cases missing information required for a specific analysis were excluded from that analysis. Descriptions of variables used in this analysis are provided in Appendix A.

SOURCE: U.S. Sentencing Commission, 2017 - 2021 Datafiles, USSCFY17 - USSCFY21.