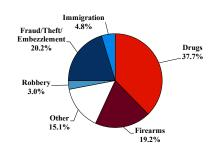
District at a Glance

District of New Jersey

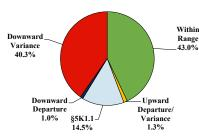
Fiscal Year 2021



Type of Crime

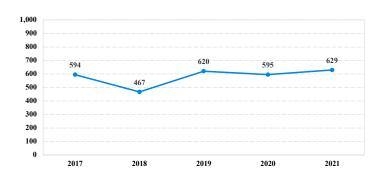


Sentence Imposed Relative to the Guideline Range

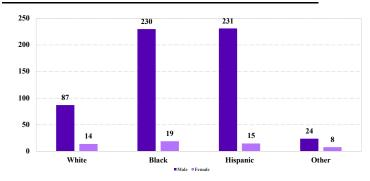


SENTENCING INFORMATION BY TYPE OF CRIME

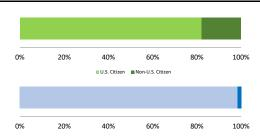
Number of Federal Offenders Over Time



Race and Gender



Citizenship, Guilty Pleas, and Trials



			Drug		Fraud/Theft	Piea Inai		Money	
_	TOTAL	Immigration	Trafficking	Firearms	/Embezzle	Robbery	Child Porn	Laundering	All Other
	629	30	230	121	127	19	9	11	82
Mean Sentence (months)	42	18	48	52	18	113	92	57	36
Median Sentence (months)	27	14	40	41	12	96	84	37	12
IMPRISONMENT									
Total Receiving Imprisonment	540	28	212	118	94	19	9	8	52
Prison Only	507	27	202	112	83	19	9	8	47
Up to 12 Months	62	11	18	4	20	1	0	0	8
13 to 60 Months	303	14	123	72	58	3	2	4	27
61 to 120 Months	113	2	49	32	5	9	6	3	7
Over 120 Months	29	0	12	4	0	6	1	1	5
Prison and Alternatives	33	1	10	6	11	0	0	0	5
PROBATION									
Total Receiving Probation	89	2	18	3	33	0	0	3	30
Probation Only	46	1	6	0	17	0	0	2	20
Probation and Alternatives	43	1	12	3	16	0	0	1	10
FINE ONLY	0	0	0	0	0	0	0	0	0

Cases with indeterminable sentence terms are excluded from the calculation of the Mean Sentence or Median Sentence category. Sentences greater than 470 months and probation were included in the sentence average computations as 470 months and zero months, respectively. Cases in the Total Receiving Imprisonment, Total Receiving Probation, and Fine Only categories total 100 percent of all cases. Cases missing information required for a specific analysis were excluded from that analysis. Descriptions of variables used in this analysis are provided in Appendix A.