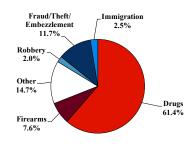
# **District at a Glance** District of New Hampshire

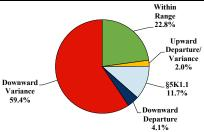
## District of New Hampshire Fiscal Year 2021



### **Type of Crime**

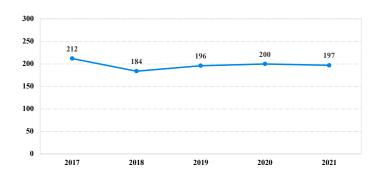


#### Sentence Imposed Relative to the Guideline Range

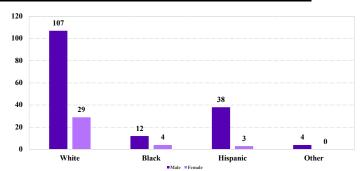


#### SENTENCING INFORMATION BY TYPE OF CRIME

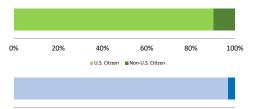
#### Number of Federal Offenders Over Time



#### **Race and Gender**



#### Citizenship, Guilty Pleas, and Trials



0%	20% 40%		60%	80%	100%					
Plea Trial										

	TOTAL	Immigration	Drug Trafficking		Fraud/Theft /Embezzle			Money	
				Firearms		Robbery	Child Porn	Laundering	All Other
	197	5	118	15	23	4	11	0	21
Mean Sentence (months)	44	4	44	29	16	54	75		80
Median Sentence (months)	24	4	30	29	10	56	78		18
IMPRISONMENT									
<b>Total Receiving Imprisonment</b>	176	5	114	13	13	4	10	0	17
Prison Only	165	5	108	11	11	4	10	0	16
Up to 12 Months	47	5	34	1	3	0	1	0	3
13 to 60 Months	64	0	41	8	5	2	2	0	6
61 to 120 Months	38	0	24	2	3	2	6	0	1
Over 120 Months	16	0	9	0	0	0	1	0	6
Prison and Alternatives	11	0	6	2	2	0	0	0	1
PROBATION									
<b>Total Receiving Probation</b>	21	0	4	2	10	0	1	0	4
Probation Only	16	0	4	2	5	0	1	0	4
Probation and Alternatives	5	0	0	0	5	0	0	0	0
FINE ONLY	0	0	0	0	0	0	0	0	0

Cases with indeterminable sentence terms are excluded from the calculation of the Mean Sentence or Median Sentence category. Sentences greater than 470 months and probation were included in the sentence average computations as 470 months and zero months, respectively. Cases in the Total Receiving Imprisonment, Total Receiving Probation, and Fine Only categories total 100 percent of all cases. Cases missing information required for a specific analysis were excluded from that analysis. Descriptions of variables used in this analysis are provided in Appendix A.

SOURCE: U.S. Sentencing Commission, 2017 - 2021 Datafiles, USSCFY17 - USSCFY21.