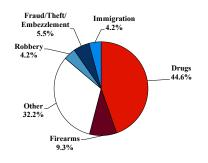
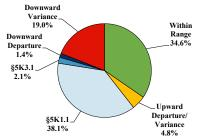
# **District at a Glance** District of North Dakota Fiscal Year 2021



## **Type of Crime**



## Sentence Imposed Relative to the Guideline Range

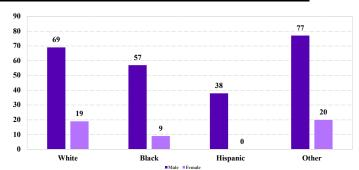


### SENTENCING INFORMATION BY TYPE OF CRIME

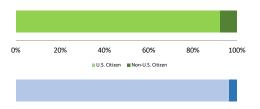
## Number of Federal Offenders Over Time



#### **Race and Gender**



## Citizenship, Guilty Pleas, and Trials



0%	20% 40%		60%	80%	100%						
Dies Triel											

		Immigration	Drug Trafficking	Firearms	Fraud/Theft /Embezzle	Fica Fila		Money	
	TOTAL					Robbery	<b>Child Porn</b>	Laundering	All Other
	289	12	128	27	16	12	8	5	81
Mean Sentence (months)	67	2	77	56	16	68	123	129	68
Median Sentence (months)	37	2	52	51	1	69	88	66	24
IMPRISONMENT									
<b>Total Receiving Imprisonment</b>	280	12	128	26	12	12	8	5	77
Prison Only	265	12	121	24	10	12	8	5	73
Up to 12 Months	61	12	20	4	3	0	0	0	22
13 to 60 Months	104	0	44	10	7	6	3	1	33
61 to 120 Months	53	0	30	9	0	5	2	3	4
Over 120 Months	47	0	27	1	0	1	3	1	14
Prison and Alternatives	15	0	7	2	2	0	0	0	4
PROBATION									
<b>Total Receiving Probation</b>	8	0	0	1	4	0	0	0	3
Probation Only	8	0	0	1	4	0	0	0	3
Probation and Alternatives	0	0	0	0	0	0	0	0	0
FINE ONLY	1	0	0	0	0	0	0	0	1

Cases with indeterminable sentence terms are excluded from the calculation of the Mean Sentence or Median Sentence category. Sentences greater than 470 months and probation were included in the sentence average computations as 470 months and zero months, respectively. Cases in the Total Receiving Imprisonment, Total Receiving Probation, and Fine Only categories total 100 percent of all cases. Cases missing information required for a specific analysis were excluded from that analysis. Descriptions of variables used in this analysis are provided in Appendix A.

SOURCE: U.S. Sentencing Commission, 2017 - 2021 Datafiles, USSCFY17 - USSCFY21.