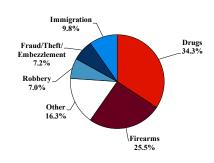
# District at a Glance

# Western District of North Carolina Number of Federal Offenders Over Time

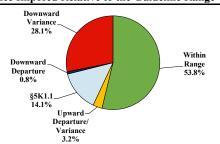
# Fiscal Year 2021



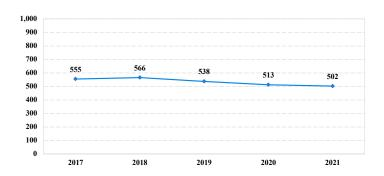
**Type of Crime** 



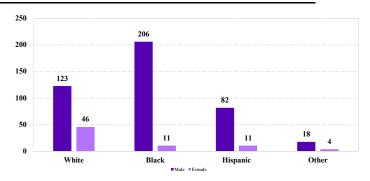
## Sentence Imposed Relative to the Guideline Range



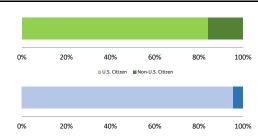
### SENTENCING INFORMATION BY TYPE OF CRIME



### Race and Gender



### Citizenship, Guilty Pleas, and Trials



			Drug		Fraud/Theft	Ties and		Money	
	TOTAL	Immigration	Trafficking	Firearms	/Embezzle	Robbery	Child Porn	Laundering	All Other
	502	49	172	128	36	35	27	11	44
Mean Sentence (months)	83	11	101	56	35	124	140	76	148
Median Sentence (months)	60	8	94	48	24	120	135	60	49
IMPRISONMENT									
<b>Total Receiving Imprisonment</b>	484	49	168	125	33	35	27	11	36
Prison Only	476	49	165	123	33	35	26	11	34
Up to 12 Months	48	32	0	6	7	0	0	0	3
13 to 60 Months	191	17	53	81	18	4	1	6	11
61 to 120 Months	126	0	67	25	7	14	9	2	2
Over 120 Months	111	0	45	11	1	17	16	3	18
Prison and Alternatives	8	0	3	2	0	0	1	0	2
PROBATION									
<b>Total Receiving Probation</b>	18	0	4	3	3	0	0	0	8
Probation Only	13	0	3	3	3	0	0	0	4
Probation and Alternatives	5	0	1	0	0	0	0	0	4
FINE ONLY	0	0	0	0	0	0	0	0	0

Cases with indeterminable sentence terms are excluded from the calculation of the Mean Sentence or Median Sentence category. Sentences greater than 470 months and probation were included in the sentence average computations as 470 months and zero months, respectively. Cases in the Total Receiving Imprisonment, Total Receiving Probation, and Fine Only categories total 100 percent of all cases. Cases missing information required for a specific analysis were excluded from that analysis. Descriptions of variables used in this analysis are provided in Appendix A.