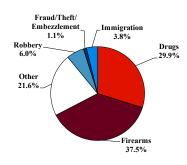
District at a Glance

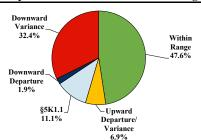
Middle District of North Carolina Number of Federal Offenders Over Time

Fiscal Year 2021

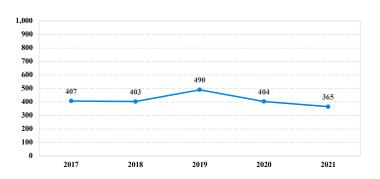
Type of Crime



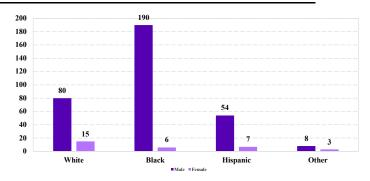
Sentence Imposed Relative to the Guideline Range



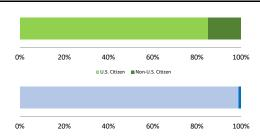
SENTENCING INFORMATION BY TYPE OF CRIME



Race and Gender



Citizenship, Guilty Pleas, and Trials



			Drug		Fraud/Theft	<u>_</u>		Money	
	TOTAL 365	Immigration 14	Trafficking 109	Firearms 137	/Embezzle	Robbery 22	Child Porn 22	Laundering 9	All Other 48
Mean Sentence (months)	74	19	75	58	23	109	127	47	103
Median Sentence (months)	60	13	63	54	15	94	84	14	36
IMPRISONMENT									
Total Receiving Imprisonment	323	14	96	130	2	22	22	8	29
Prison Only	319	14	95	127	2	22	22	8	29
Up to 12 Months	15	6	5	4	0	0	0	0	0
13 to 60 Months	132	7	33	70	1	2	5	5	9
61 to 120 Months	118	1	35	48	1	12	10	2	9
Over 120 Months	54	0	22	5	0	8	7	1	11
Prison and Alternatives	4	0	1	3	0	0	0	0	0
PROBATION									
Total Receiving Probation	33	0	13	7	2	0	0	1	10
Probation Only	22	0	8	3	2	0	0	1	8
Probation and Alternatives	11	0	5	4	0	0	0	0	2
FINE ONLY	9	0	0	0	0	0	0	0	9

Cases with indeterminable sentence terms are excluded from the calculation of the Mean Sentence or Median Sentence category. Sentences greater than 470 months and probation were included in the sentence average computations as 470 months and zero months, respectively. Cases in the Total Receiving Imprisonment, Total Receiving Probation, and Fine Only categories total 100 percent of all cases. Cases missing information required for a specific analysis were excluded from that analysis. Descriptions of variables used in this analysis are provided in Appendix A.