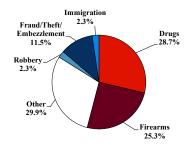
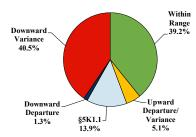
# **District at a Glance** Northern District of Mississippi Fiscal Year 2021

# **Type of Crime**

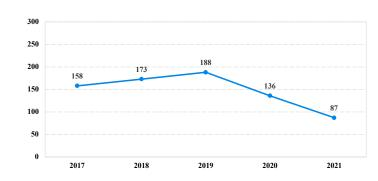


# Sentence Imposed Relative to the Guideline Range

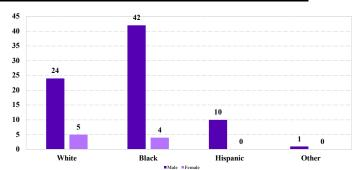


### SENTENCING INFORMATION BY TYPE OF CRIME


# Number of Federal Offenders Over Time



#### Race and Gender



# Citizenship, Guilty Pleas, and Trials



Fraud	/Thoft	Plea	a 📕 Trial	Money		
0%	20%	40%	60%	80%	100%	

		Immigration 2	Drug Trafficking 25	Firearms 22	Fraud/Theft /Embezzle 10	Robbery 2	Child Porn 9	Money Laundering 0	All Other 17
	TOTAL 87								
Mean Sentence (months)	50		64	56	5		102		28
Median Sentence (months)	33		60	38	0		100		0
IMPRISONMENT									
<b>Total Receiving Imprisonment</b>	70	2	23	21	4	2	9	0	9
Prison Only	65	2	22	21	2	2	9	0	7
Up to 12 Months	11	2	3	2	1	0	0	0	3
13 to 60 Months	26	0	8	11	1	2	1	0	3
61 to 120 Months	20	0	8	5	0	0	7	0	0
Over 120 Months	8	0	3	3	0	0	1	0	1
Prison and Alternatives	5	0	1	0	2	0	0	0	2
PROBATION									
<b>Total Receiving Probation</b>	16	0	2	1	6	0	0	0	7
Probation Only	15	0	2	1	5	0	0	0	7
Probation and Alternatives	1	0	0	0	1	0	0	0	0
FINE ONLY	1	0	0	0	0	0	0	0	1

Drug

Cases with indeterminable sentence terms are excluded from the calculation of the Mean Sentence or Median Sentence category. Sentences greater than 470 months and probation were included in the sentence average computations as 470 months and zero months, respectively. Cases in the Total Receiving Imprisonment, Total Receiving Probation, and Fine Only categories total 100 percent of all cases. Cases missing information required for a specific analysis were excluded from that analysis. Descriptions of variables used in this analysis are provided in Appendix A.

SOURCE: U.S. Sentencing Commission, 2017 - 2021 Datafiles, USSCFY17 - USSCFY21.