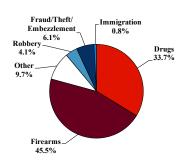
District at a Glance

Eastern District of Missouri

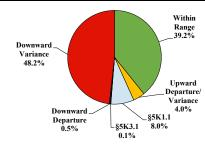
Fiscal Year 2021



Type of Crime

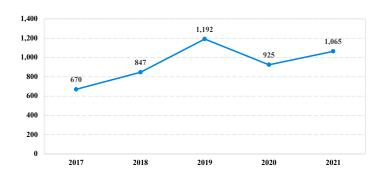


Sentence Imposed Relative to the Guideline Range

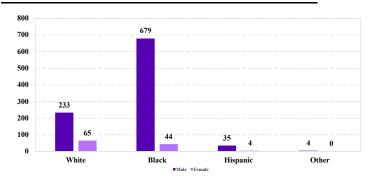


SENTENCING INFORMATION BY TYPE OF CRIME

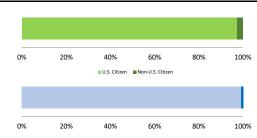
Number of Federal Offenders Over Time



Race and Gender



Citizenship, Guilty Pleas, and Trials



			Drug		Fraud/Theft	The Thu		Money	
	TOTAL	Immigration	Trafficking	Firearms	/Embezzle	Robbery	Child Porn	Laundering	All Other
	1,065	9	358	485	65	44	30	4	70
Mean Sentence (months)	56	12	61	44	18	118	70	92	102
Median Sentence (months)	40	8	53	37	12	110	60	94	36
IMPRISONMENT									
Total Receiving Imprisonment	996	9	335	465	50	44	30	4	59
Prison Only	979	9	328	461	48	43	29	4	57
Up to 12 Months	90	5	35	29	10	0	0	1	10
13 to 60 Months	564	4	154	327	36	6	16	0	21
61 to 120 Months	241	0	104	97	2	20	13	2	3
Over 120 Months	84	0	35	8	0	17	0	1	23
Prison and Alternatives	17	0	7	4	2	1	1	0	2
PROBATION									
Total Receiving Probation	69	0	23	20	15	0	0	0	11
Probation Only	60	0	21	15	13	0	0	0	11
Probation and Alternatives	9	0	2	5	2	0	0	0	0
FINE ONLY	0	0	0	0	0	0	0	0	0

Cases with indeterminable sentence terms are excluded from the calculation of the Mean Sentence or Median Sentence category. Sentences greater than 470 months and probation were included in the sentence average computations as 470 months and zero months, respectively. Cases in the Total Receiving Imprisonment, Total Receiving Probation, and Fine Only categories total 100 percent of all cases. Cases missing information required for a specific analysis were excluded from that analysis. Descriptions of variables used in this analysis are provided in Appendix A.