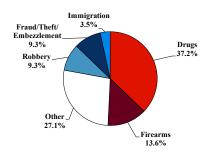
District at a Glance

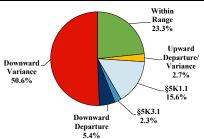
District of Minnesota Fiscal Year 2021



Type of Crime

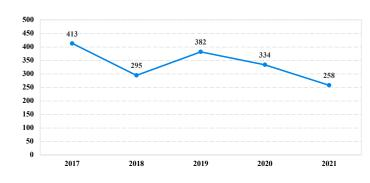


Sentence Imposed Relative to the Guideline Range

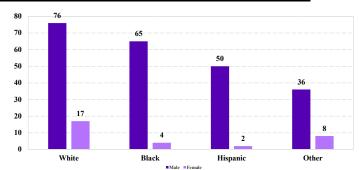


SENTENCING INFORMATION BY TYPE OF CRIME

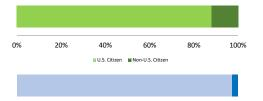
Number of Federal Offenders Over Time



Race and Gender



Citizenship, Guilty Pleas, and Trials



0% 20% 40% 60% 80% 100%

			Drug		Fraud/Theft	Plea Trial		Money	
	TOTAL	Immigration	Trafficking	Firearms	/Embezzle	Robbery	Child Porn	Laundering	All Other
	258	9	96	35	24	24	13	8	49
Mean Sentence (months)	85	9	111	68	22	91	156	29	80
Median Sentence (months)	70	8	110	57	14	70	140	3	30
IMPRISONMENT									
Total Receiving Imprisonment	238	8	96	35	14	24	13	6	42
Prison Only	233	8	93	34	14	24	13	6	41
Up to 12 Months	24	5	4	1	1	1	0	3	9
13 to 60 Months	76	3	19	17	9	9	1	2	16
61 to 120 Months	68	0	32	14	4	8	4	0	6
Over 120 Months	65	0	38	2	0	6	8	1	10
Prison and Alternatives	5	0	3	1	0	0	0	0	1
PROBATION									
Total Receiving Probation	20	1	0	0	10	0	0	2	7
Probation Only	13	1	0	0	7	0	0	2	3
Probation and Alternatives	7	0	0	0	3	0	0	0	4
FINE ONLY	0	0	0	0	0	0	0	0	0

Cases with indeterminable sentence terms are excluded from the calculation of the Mean Sentence or Median Sentence category. Sentences greater than 470 months and probation were included in the sentence average computations as 470 months and zero months, respectively. Cases in the Total Receiving Imprisonment, Total Receiving Probation, and Fine Only categories total 100 percent of all cases. Cases missing information required for a specific analysis were excluded from that analysis. Descriptions of variables used in this analysis are provided in Appendix A.

SOURCE: U.S. Sentencing Commission, 2017 - 2021 Datafiles, USSCFY17 - USSCFY21.