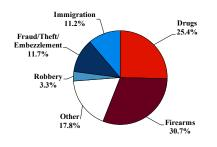
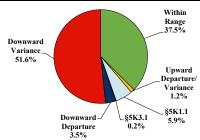
# **District at a Glance** Eastern District of Michigan Fiscal Year 2021



### **Type of Crime**



# Sentence Imposed Relative to the Guideline Range

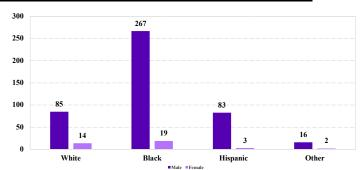


### SENTENCING INFORMATION BY TYPE OF CRIME

# Number of Federal Offenders Over Time



#### **Race and Gender**



#### Citizenship, Guilty Pleas, and Trials



0%	20%	40%	60%	80%	100%					

	TOTAL	Immigration	Drug Trafficking	Firearms	Fraud/Theft /Embezzle	Plea Inal		Money	
						Robbery	<b>Child Porn</b>	Laundering	All Other
	489	55	124	150	57	16	18	9	60
Mean Sentence (months)	59	6	74	42	18	138	155	107	97
Median Sentence (months)	36	3	69	36	12	110	148	65	36
IMPRISONMENT									
<b>Total Receiving Imprisonment</b>	466	55	119	148	45	16	18	9	56
Prison Only	460	55	118	146	44	16	18	8	55
Up to 12 Months	88	50	6	10	12	0	0	0	10
13 to 60 Months	211	5	41	106	31	2	3	3	20
61 to 120 Months	107	0	60	27	1	8	5	1	5
Over 120 Months	54	0	11	3	0	6	10	4	20
Prison and Alternatives	6	0	1	2	1	0	0	1	1
PROBATION									
<b>Total Receiving Probation</b>	23	0	5	2	12	0	0	0	4
Probation Only	18	0	4	2	11	0	0	0	1
Probation and Alternatives	5	0	1	0	1	0	0	0	3
FINE ONLY	0	0	0	0	0	0	0	0	0

Cases with indeterminable sentence terms are excluded from the calculation of the Mean Sentence or Median Sentence category. Sentences greater than 470 months and probation were included in the sentence average computations as 470 months and zero months, respectively. Cases in the Total Receiving Imprisonment, Total Receiving Probation, and Fine Only categories total 100 percent of all cases. Cases missing information required for a specific analysis were excluded from that analysis. Descriptions of variables used in this analysis are provided in Appendix A.

SOURCE: U.S. Sentencing Commission, 2017 - 2021 Datafiles, USSCFY17 - USSCFY21.