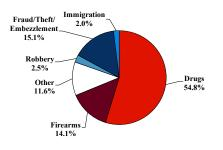
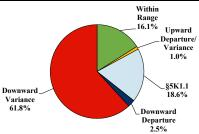
District at a Glance District of Maine

Fiscal Year 2021

Type of Crime

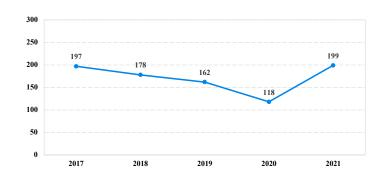


Sentence Imposed Relative to the Guideline Range

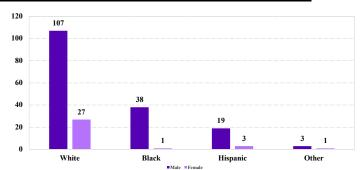


SENTENCING INFORMATION BY TYPE OF CRIME

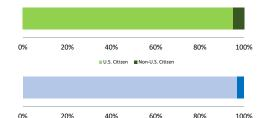
Number of Federal Offenders Over Time



Race and Gender



Citizenship, Guilty Pleas, and Trials



			Drug Trafficking 109	Firearms 28	Fraud/Theft /Embezzle 30	Plea Trial		Money	
	TOTAL 199	Immigration 4				Robbery 5	Child Porn 10	Laundering 0	All Other 13
Mean Sentence (months)	57	5	65	41	9	114	144		62
Median Sentence (months)	36	5	60	23	0	97	104		30
IMPRISONMENT									
Total Receiving Imprisonment	177	4	105	28	13	5	10	0	12
Prison Only	172	4	102	27	13	5	10	0	11
Up to 12 Months	33	4	13	7	6	0	1	0	2
13 to 60 Months	77	0	43	16	7	2	2	0	7
61 to 120 Months	37	0	31	1	0	1	3	0	1
Over 120 Months	25	0	15	3	0	2	4	0	1
Prison and Alternatives	5	0	3	1	0	0	0	0	1
PROBATION									
Total Receiving Probation	22	0	4	0	17	0	0	0	1
Probation Only	18	0	4	0	14	0	0	0	0
Probation and Alternatives	4	0	0	0	3	0	0	0	1
FINE ONLY	0	0	0	0	0	0	0	0	0

Cases with indeterminable sentence terms are excluded from the calculation of the Mean Sentence or Median Sentence category. Sentences greater than 470 months and probation were included in the sentence average computations as 470 months and zero months, respectively. Cases in the Total Receiving Imprisonment, Total Receiving Probation, and Fine Only categories total 100 percent of all cases. Cases missing information required for a specific analysis were excluded from that analysis. Descriptions of variables used in this analysis are provided in Appendix A.

SOURCE: U.S. Sentencing Commission, 2017 - 2021 Datafiles, USSCFY17 - USSCFY21.