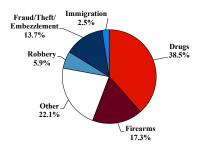
District at a Glance District of Maryland

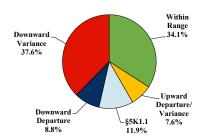
Fiscal Year 2021



Type of Crime

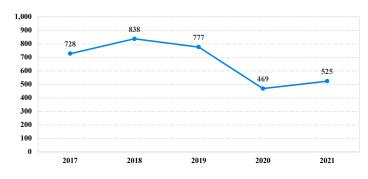


Sentence Imposed Relative to the Guideline Range

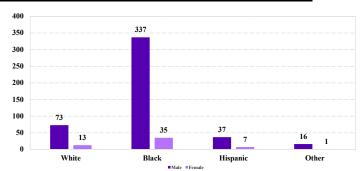


SENTENCING INFORMATION BY TYPE OF CRIME

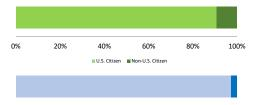
Number of Federal Offenders Over Time



Race and Gender



Citizenship, Guilty Pleas, and Trials



0%	20% 40%		60%	80%	100%					
- Dies - Trial										

	TOTAL	Immigration	Drug Trafficking	Firearms	Fraud/Theft /Embezzle			Money	
						Robbery	Child Porn	Laundering	All Other
	525	13	201	91	72	31	19	7	91
Mean Sentence (months)	68	12	67	58	27	114	112	40	97
Median Sentence (months)	51	10	60	51	14	120	96	30	27
IMPRISONMENT									
Total Receiving Imprisonment	487	13	199	91	52	31	19	7	75
Prison Only	461	12	190	89	46	31	18	4	71
Up to 12 Months	40	7	11	6	7	0	0	0	9
13 to 60 Months	217	5	80	59	29	6	4	3	31
61 to 120 Months	139	0	85	19	9	11	9	1	5
Over 120 Months	65	0	14	5	1	14	5	0	26
Prison and Alternatives	26	1	9	2	6	0	1	3	4
PROBATION									
Total Receiving Probation	32	0	2	0	18	0	0	0	12
Probation Only	16	0	2	0	7	0	0	0	7
Probation and Alternatives	16	0	0	0	11	0	0	0	5
FINE ONLY	6	0	0	0	2	0	0	0	4

Cases with indeterminable sentence terms are excluded from the calculation of the Mean Sentence or Median Sentence category. Sentences greater than 470 months and probation were included in the sentence average computations as 470 months and zero months, respectively. Cases in the Total Receiving Imprisonment, Total Receiving Probation, and Fine Only categories total 100 percent of all cases. Cases missing information required for a specific analysis were excluded from that analysis. Descriptions of variables used in this analysis are provided in Appendix A.

SOURCE: U.S. Sentencing Commission, 2017 - 2021 Datafiles, USSCFY17 - USSCFY21.