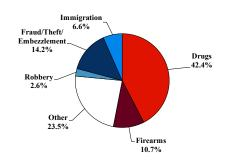
# District at a Glance

## **District of Massachusetts**

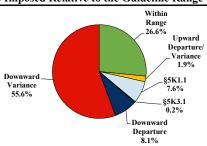
### Fiscal Year 2021



#### Type of Crime

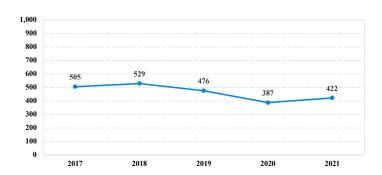


#### Sentence Imposed Relative to the Guideline Range

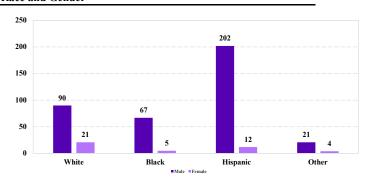


#### SENTENCING INFORMATION BY TYPE OF CRIME

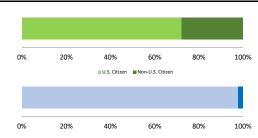
#### **Number of Federal Offenders Over Time**



#### Race and Gender



#### Citizenship, Guilty Pleas, and Trials



			Drug		Fraud/Theft	Plea Inai		Money	
_	TOTAL	Immigration	Trafficking	Firearms	/Embezzle	Robbery	Child Porn	Laundering	All Other
	422	28	179	45	60	11	11	16	72
Mean Sentence (months)	44	13	50	37	20	75	107	39	53
Median Sentence (months)	27	9	37	32	15	78	108	23	18
IMPRISONMENT									
<b>Total Receiving Imprisonment</b>	396	27	179	45	51	11	11	14	58
Prison Only	348	27	151	42	46	10	10	13	49
Up to 12 Months	70	16	24	3	14	1	0	1	11
13 to 60 Months	196	11	84	34	27	3	1	8	28
61 to 120 Months	60	0	34	5	5	4	6	4	2
Over 120 Months	22	0	9	0	0	2	3	0	8
Prison and Alternatives	48	0	28	3	5	1	1	1	9
PROBATION									
<b>Total Receiving Probation</b>	26	1	0	0	9	0	0	2	14
Probation Only	11	1	0	0	3	0	0	0	7
Probation and Alternatives	15	0	0	0	6	0	0	2	7
FINE ONLY	0	0	0	0	0	0	0	0	0

Cases with indeterminable sentence terms are excluded from the calculation of the Mean Sentence or Median Sentence category. Sentences greater than 470 months and probation were included in the sentence average computations as 470 months and zero months, respectively. Cases in the Total Receiving Imprisonment, Total Receiving Probation, and Fine Only categories total 100 percent of all cases. Cases missing information required for a specific analysis were excluded from that analysis. Descriptions of variables used in this analysis are provided in Appendix A.