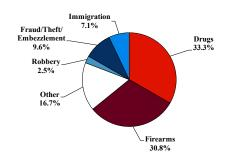
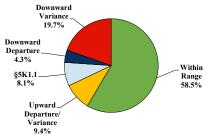
District at a Glance Western District of Louisiana Fiscal Year 2021



Type of Crime



Sentence Imposed Relative to the Guideline Range

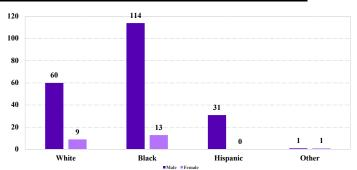


SENTENCING INFORMATION BY TYPE OF CRIME

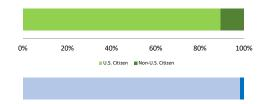
Number of Federal Offenders Over Time



Race and Gender



Citizenship, Guilty Pleas, and Trials



0%	20% 40%		60%	80%	100%						

			Drug		Fraud/Theft			Money	
	TOTAL	Immigration	Trafficking	Firearms	/Embezzle	Robbery	Child Porn	Laundering	All Other
	240	17	79	74	23	6	7	1	33
Mean Sentence (months)	70	9	104	58	18	168	118		60
Median Sentence (months)	50	6	115	52	0	116	84		18
IMPRISONMENT									
Total Receiving Imprisonment	212	17	74	72	11	6	6	1	25
Prison Only	212	17	74	72	11	6	6	1	25
Up to 12 Months	27	12	3	4	2	0	0	0	6
13 to 60 Months	84	5	18	42	6	0	1	1	11
61 to 120 Months	62	0	27	23	3	4	3	0	2
Over 120 Months	39	0	26	3	0	2	2	0	6
Prison and Alternatives	0	0	0	0	0	0	0	0	0
PROBATION									
Total Receiving Probation	25	0	5	2	12	0	1	0	5
Probation Only	24	0	5	2	12	0	1	0	4
Probation and Alternatives	1	0	0	0	0	0	0	0	1
FINE ONLY	3	0	0	0	0	0	0	0	3

Cases with indeterminable sentence terms are excluded from the calculation of the Mean Sentence or Median Sentence category. Sentences greater than 470 months and probation were included in the sentence average computations as 470 months and zero months, respectively. Cases in the Total Receiving Imprisonment, Total Receiving Probation, and Fine Only categories total 100 percent of all cases. Cases missing information required for a specific analysis were excluded from that analysis. Descriptions of variables used in this analysis are provided in Appendix A.

SOURCE: U.S. Sentencing Commission, 2017 - 2021 Datafiles, USSCFY17 - USSCFY21.