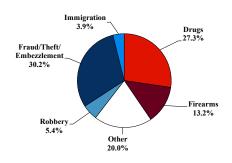
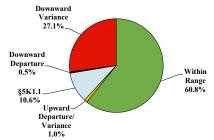
District at a Glance Eastern District of Louisiana Fiscal Year 2021



Type of Crime



Sentence Imposed Relative to the Guideline Range

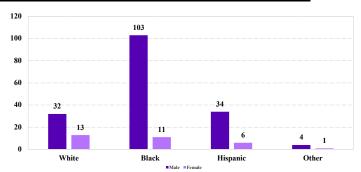


SENTENCING INFORMATION BY TYPE OF CRIME

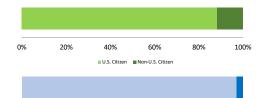
Number of Federal Offenders Over Time



Race and Gender



Citizenship, Guilty Pleas, and Trials



0% 20% 40% 60% 80% 100%

			Drug		Fraud/Theft	Plea Trial		Money	
	TOTAL	Immigration	Trafficking	Firearms	/Embezzle	Robbery	Child Porn	Laundering	All Other
	205	8	56	27	62	11	5	2	34
Mean Sentence (months)	63	12	81	94	16	91	124		87
Median Sentence (months)	37	11	69	70	6	87	120		19
IMPRISONMENT									
Total Receiving Imprisonment	154	8	52	27	29	11	5	2	20
Prison Only	149	8	50	27	28	10	5	2	19
Up to 12 Months	11	5	1	0	4	0	0	0	1
13 to 60 Months	66	3	17	12	20	4	1	0	9
61 to 120 Months	40	0	20	9	3	4	2	2	0
Over 120 Months	32	0	12	6	1	2	2	0	9
Prison and Alternatives	5	0	2	0	1	1	0	0	1
PROBATION									
Total Receiving Probation	49	0	4	0	33	0	0	0	12
Probation Only	44	0	3	0	29	0	0	0	12
Probation and Alternatives	5	0	1	0	4	0	0	0	0
FINE ONLY	2	0	0	0	0	0	0	0	2

Cases with indeterminable sentence terms are excluded from the calculation of the Mean Sentence or Median Sentence category. Sentences greater than 470 months and probation were included in the sentence average computations as 470 months and zero months, respectively. Cases in the Total Receiving Imprisonment, Total Receiving Probation, and Fine Only categories total 100 percent of all cases. Cases missing information required for a specific analysis were excluded from that analysis. Descriptions of variables used in this analysis are provided in Appendix A.

SOURCE: U.S. Sentencing Commission, 2017 - 2021 Datafiles, USSCFY17 - USSCFY21.