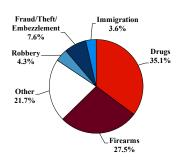
District at a Glance

Western District of Kentucky

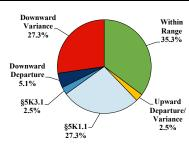
Fiscal Year 2021



Type of Crime

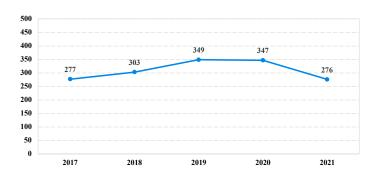


Sentence Imposed Relative to the Guideline Range

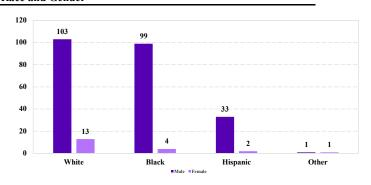


SENTENCING INFORMATION BY TYPE OF CRIME

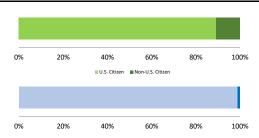
Number of Federal Offenders Over Time



Race and Gender



Citizenship, Guilty Pleas, and Trials



			Drug Trafficking	Firearms	Fraud/Theft /Embezzle	Piea Iriai		Money	
_	TOTAL	Immigration				Robbery	Child Porn	Laundering	All Other
	276	10	93	76	21	12	6	7	51
Mean Sentence (months)	72	4	104	52	15	90	139	112	61
Median Sentence (months)	57	1	110	42	0	81	123	87	7
IMPRISONMENT									
Total Receiving Imprisonment	231	8	92	73	8	12	6	5	27
Prison Only	229	8	91	73	8	12	5	5	27
Up to 12 Months	21	7	0	6	2	0	0	0	6
13 to 60 Months	85	1	24	46	4	2	1	0	7
61 to 120 Months	74	0	39	15	2	8	2	3	5
Over 120 Months	49	0	28	6	0	2	2	2	9
Prison and Alternatives	2	0	1	0	0	0	1	0	0
PROBATION									
Total Receiving Probation	28	2	1	3	8	0	0	2	12
Probation Only	20	2	1	2	7	0	0	2	6
Probation and Alternatives	8	0	0	1	1	0	0	0	6
FINE ONLY	17	0	0	0	5	0	0	0	12

Cases with indeterminable sentence terms are excluded from the calculation of the Mean Sentence or Median Sentence category. Sentences greater than 470 months and probation were included in the sentence average computations as 470 months and zero months, respectively. Cases in the Total Receiving Imprisonment, Total Receiving Probation, and Fine Only categories total 100 percent of all cases. Cases missing information required for a specific analysis were excluded from that analysis. Descriptions of variables used in this analysis are provided in Appendix A.