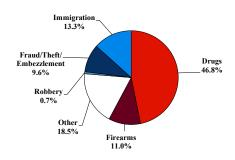
District at a Glance

Eastern District of Kentucky

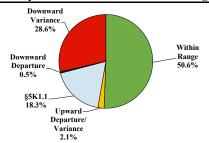
Fiscal Year 2021



Type of Crime

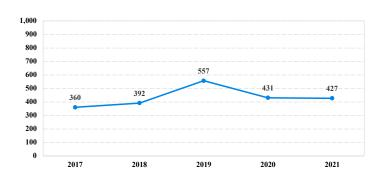


Sentence Imposed Relative to the Guideline Range

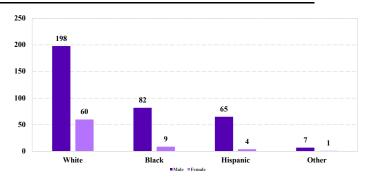


SENTENCING INFORMATION BY TYPE OF CRIME

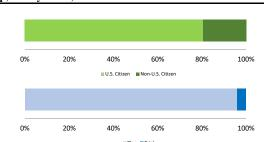
Number of Federal Offenders Over Time



Race and Gender



Citizenship, Guilty Pleas, and Trials



			Drug		Fraud/Theft	■Plea ■Trial		Money	
_	TOTAL	Immigration	Trafficking	Firearms	/Embezzle	Robbery	Child Porn	Laundering	All Other
	427	57	199	47	41	3	10	28	42
Mean Sentence (months)	79	9	101	74	20	76	165	62	125
Median Sentence (months)	54	6	84	63	12	46	150	47	44
IMPRISONMENT									
Total Receiving Imprisonment	409	56	199	46	35	3	10	27	33
Prison Only	402	56	199	46	30	3	10	26	32
Up to 12 Months	62	45	4	1	8	1	0	1	2
13 to 60 Months	145	11	67	21	19	1	0	16	10
61 to 120 Months	98	0	62	19	3	0	5	4	5
Over 120 Months	97	0	66	5	0	1	5	5	15
Prison and Alternatives	7	0	0	0	5	0	0	1	1
PROBATION									
Total Receiving Probation	18	1	0	1	6	0	0	1	9
Probation Only	7	0	0	1	3	0	0	0	3
Probation and Alternatives	11	1	0	0	3	0	0	1	6
FINE ONLY	0	0	0	0	0	0	0	0	0

Cases with indeterminable sentence terms are excluded from the calculation of the Mean Sentence or Median Sentence category. Sentences greater than 470 months and probation were included in the sentence average computations as 470 months and zero months, respectively. Cases in the Total Receiving Imprisonment, Total Receiving Probation, and Fine Only categories total 100 percent of all cases. Cases missing information required for a specific analysis were excluded from that analysis. Descriptions of variables used in this analysis are provided in Appendix A.