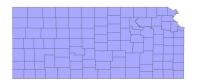
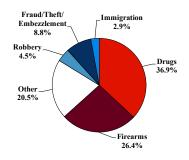
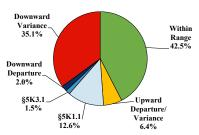
# **District at a Glance** District of Kansas Fiscal Year 2021



# **Type of Crime**

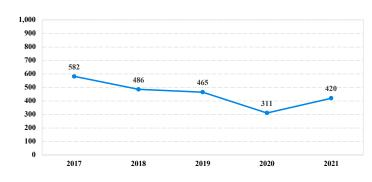


#### Sentence Imposed Relative to the Guideline Range

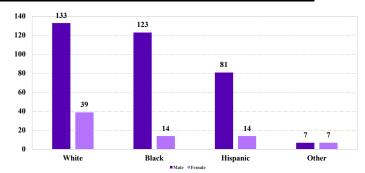


## SENTENCING INFORMATION BY TYPE OF CRIME

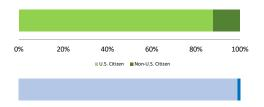
## Number of Federal Offenders Over Time



#### **Race and Gender**



#### Citizenship, Guilty Pleas, and Trials



0%	20% 40%		60%	80%	100%
		Plos	Trial		

	TOTAL	Immigration	Drug Trafficking	Firearms	Fraud/Theft /Embezzle	Piea Triai		Money	
						Robbery	<b>Child Porn</b>	Laundering	All Other
	420	12	142	111	37	19	17	10	72
Mean Sentence (months)	53	9	80	45	13	78	123	2	26
Median Sentence (months)	36	11	70	41	3	68	120	0	2
IMPRISONMENT									
<b>Total Receiving Imprisonment</b>	345	12	131	102	21	19	17	5	38
Prison Only	334	12	130	100	17	19	17	4	35
Up to 12 Months	37	7	8	4	3	0	0	3	12
13 to 60 Months	169	5	48	73	14	8	4	1	16
61 to 120 Months	85	0	47	22	0	7	6	0	3
Over 120 Months	43	0	27	1	0	4	7	0	4
Prison and Alternatives	11	0	1	2	4	0	0	1	3
PROBATION									
<b>Total Receiving Probation</b>	59	0	11	9	10	0	0	5	24
Probation Only	55	0	11	8	9	0	0	5	22
Probation and Alternatives	4	0	0	1	1	0	0	0	2
FINE ONLY	16	0	0	0	6	0	0	0	10

Cases with indeterminable sentence terms are excluded from the calculation of the Mean Sentence or Median Sentence category. Sentences greater than 470 months and probation were included in the sentence average computations as 470 months and zero months, respectively. Cases in the Total Receiving Imprisonment, Total Receiving Probation, and Fine Only categories total 100 percent of all cases. Cases missing information required for a specific analysis were excluded from that analysis. Descriptions of variables used in this analysis are provided in Appendix A.

SOURCE: U.S. Sentencing Commission, 2017 - 2021 Datafiles, USSCFY17 - USSCFY21.