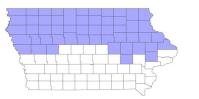
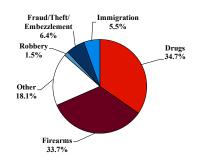
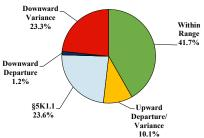
District at a Glance Northern District of Iowa Fiscal Year 2021



Type of Crime

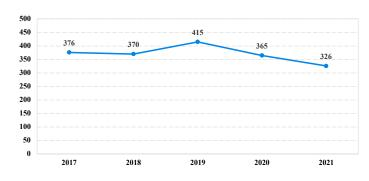


Sentence Imposed Relative to the Guideline Range

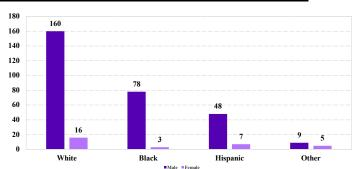


SENTENCING INFORMATION BY TYPE OF CRIME

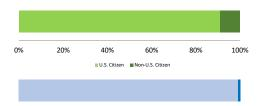
Number of Federal Offenders Over Time



Race and Gender



Citizenship, Guilty Pleas, and Trials



0%	20%	40%	60%	80%	100%
		Die	- Trial		

		Immigration	Drug Trafficking	Firearms	Fraud/Theft /Embezzle	Piea ritai		Money	
	TOTAL					Robbery	Child Porn	Laundering	All Other
	326	18	112	110	21	5	14	3	43
Mean Sentence (months)	87	6	137	55	18	126	120	262	77
Median Sentence (months)	61	5	120	47	10	117	114	360	24
IMPRISONMENT									
Total Receiving Imprisonment	314	17	112	107	18	5	14	3	38
Prison Only	311	17	112	107	18	5	14	3	35
Up to 12 Months	38	13	1	6	8	0	1	0	9
13 to 60 Months	109	4	20	60	9	0	2	1	13
61 to 120 Months	84	0	38	35	1	3	5	0	2
Over 120 Months	80	0	53	6	0	2	6	2	11
Prison and Alternatives	3	0	0	0	0	0	0	0	3
PROBATION									
Total Receiving Probation	12	1	0	3	3	0	0	0	5
Probation Only	9	1	0	3	3	0	0	0	2
Probation and Alternatives	3	0	0	0	0	0	0	0	3
FINE ONLY	0	0	0	0	0	0	0	0	0

Cases with indeterminable sentence terms are excluded from the calculation of the Mean Sentence or Median Sentence category. Sentences greater than 470 months and probation were included in the sentence average computations as 470 months and zero months, respectively. Cases in the Total Receiving Imprisonment, Total Receiving Probation, and Fine Only categories total 100 percent of all cases. Cases missing information required for a specific analysis were excluded from that analysis. Descriptions of variables used in this analysis are provided in Appendix A.

SOURCE: U.S. Sentencing Commission, 2017 - 2021 Datafiles, USSCFY17 - USSCFY21.