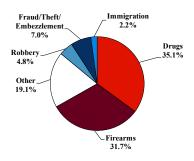
# District at a Glance

## **Southern District of Indiana**

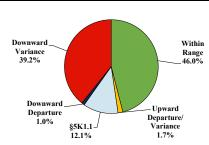
### Fiscal Year 2021



Type of Crime

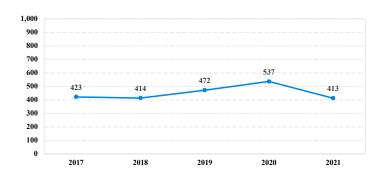


#### Sentence Imposed Relative to the Guideline Range

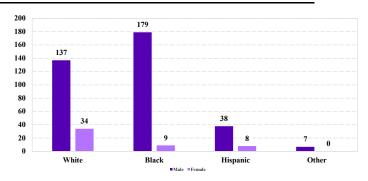


#### SENTENCING INFORMATION BY TYPE OF CRIME

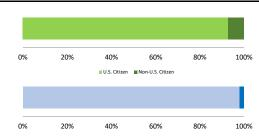
#### **Number of Federal Offenders Over Time**



#### Race and Gender



#### Citizenship, Guilty Pleas, and Trials



			Drug		Fraud/Theft	■ Plea ■ Trial		Money	
_	TOTAL	Immigration	Trafficking	Firearms	/Embezzle	Robbery	Child Porn	Laundering	All Other
	413	9	145	131	29	20	17	19	43
Mean Sentence (months)	87	12	110	40	27	119	164	81	164
Median Sentence (months)	60	10	87	36	13	99	144	31	120
IMPRISONMENT									
<b>Total Receiving Imprisonment</b>	393	9	145	122	20	20	17	18	42
Prison Only	390	9	145	121	19	20	17	18	41
Up to 12 Months	32	6	8	10	4	0	0	2	2
13 to 60 Months	167	3	33	84	13	4	2	11	17
61 to 120 Months	106	0	60	27	2	8	6	2	1
Over 120 Months	85	0	44	0	0	8	9	3	21
Prison and Alternatives	3	0	0	1	1	0	0	0	1
PROBATION									
<b>Total Receiving Probation</b>	20	0	0	9	9	0	0	1	1
Probation Only	13	0	0	8	5	0	0	0	0
Probation and Alternatives	7	0	0	1	4	0	0	1	1
FINE ONLY	0	0	0	0	0	0	0	0	0

Cases with indeterminable sentence terms are excluded from the calculation of the Mean Sentence or Median Sentence category. Sentences greater than 470 months and probation were included in the sentence average computations as 470 months and zero months, respectively. Cases in the Total Receiving Imprisonment, Total Receiving Probation, and Fine Only categories total 100 percent of all cases. Cases missing information required for a specific analysis were excluded from that analysis. Descriptions of variables used in this analysis are provided in Appendix A.