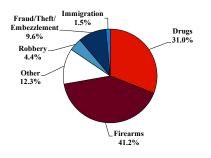
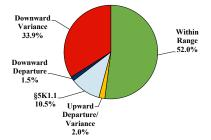
# **District at a Glance** Northern District of Indiana Fiscal Year 2021



### **Type of Crime**

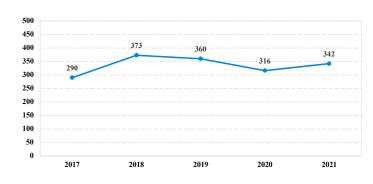


# Sentence Imposed Relative to the Guideline Range

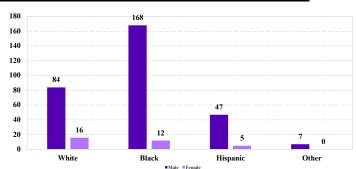


#### SENTENCING INFORMATION BY TYPE OF CRIME

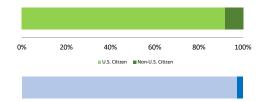
# Number of Federal Offenders Over Time



#### **Race and Gender**



#### Citizenship, Guilty Pleas, and Trials



# 0% 20% 40% 60% 80% 100%

			Drug		Fraud/Theft	Plea Trial		Money	
	TOTAL	Immigration	Trafficking	Firearms	/Embezzle	Robbery	<b>Child Porn</b>	Laundering	All Other
	342	5	106	141	33	15	5	0	37
Mean Sentence (months)	77	16	94	45	16	143	171		173
Median Sentence (months)	46	24	72	37	8	102	168		168
IMPRISONMENT									
<b>Total Receiving Imprisonment</b>	311	5	103	131	18	15	5	0	34
Prison Only	301	5	102	123	17	15	5	0	34
Up to 12 Months	25	2	8	7	4	0	0	0	4
13 to 60 Months	145	3	37	81	13	3	0	0	8
61 to 120 Months	63	0	25	30	0	5	1	0	2
Over 120 Months	68	0	32	5	0	7	4	0	20
Prison and Alternatives	10	0	1	8	1	0	0	0	0
PROBATION									
<b>Total Receiving Probation</b>	31	0	3	10	15	0	0	0	3
Probation Only	16	0	2	3	10	0	0	0	1
Probation and Alternatives	15	0	1	7	5	0	0	0	2
FINE ONLY	0	0	0	0	0	0	0	0	0

Cases with indeterminable sentence terms are excluded from the calculation of the Mean Sentence or Median Sentence category. Sentences greater than 470 months and probation were included in the sentence average computations as 470 months and zero months, respectively. Cases in the Total Receiving Imprisonment, Total Receiving Probation, and Fine Only categories total 100 percent of all cases. Cases missing information required for a specific analysis were excluded from that analysis. Descriptions of variables used in this analysis are provided in Appendix A.

SOURCE: U.S. Sentencing Commission, 2017 - 2021 Datafiles, USSCFY17 - USSCFY21.