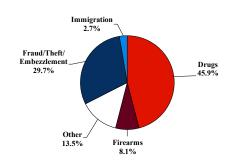
# District at a Glance

## **District of Guam**

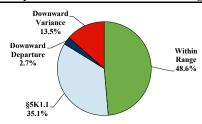
### Fiscal Year 2021



#### Type of Crime

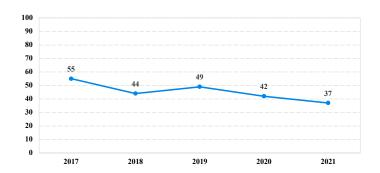


#### Sentence Imposed Relative to the Guideline Range

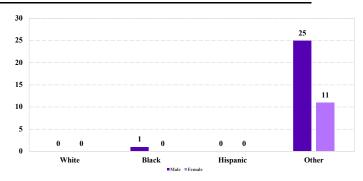


#### SENTENCING INFORMATION BY TYPE OF CRIME

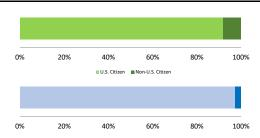
#### **Number of Federal Offenders Over Time**



#### Race and Gender



#### Citizenship, Guilty Pleas, and Trials



			Drug	Fraud/Thef	Fraud/Theft	■Plea ■ Trial		Money	
_	TOTAL	Immigration	Trafficking	Firearms	/Embezzle	Robbery	Child Porn	Laundering	All Other
	37	1	17	3	11	0	0	1	4
Mean Sentence (months)	35		48	35	19				9
Median Sentence (months)	30		57	37	6				0
IMPRISONMENT									
<b>Total Receiving Imprisonment</b>	29	1	15	3	8	0	0	1	1
Prison Only	28	1	14	3	8	0	0	1	1
Up to 12 Months	7	1	1	0	5	0	0	0	0
13 to 60 Months	12	0	6	3	2	0	0	0	1
61 to 120 Months	9	0	7	0	1	0	0	1	0
Over 120 Months	0	0	0	0	0	0	0	0	0
Prison and Alternatives	1	0	1	0	0	0	0	0	0
PROBATION									
<b>Total Receiving Probation</b>	8	0	2	0	3	0	0	0	3
Probation Only	8	0	2	0	3	0	0	0	3
Probation and Alternatives	0	0	0	0	0	0	0	0	0
FINE ONLY	0	0	0	0	0	0	0	0	0

Cases with indeterminable sentence terms are excluded from the calculation of the Mean Sentence or Median Sentence category. Sentences greater than 470 months and probation were included in the sentence average computations as 470 months and zero months, respectively. Cases in the Total Receiving Imprisonment, Total Receiving Probation, and Fine Only categories total 100 percent of all cases. Cases missing information required for a specific analysis were excluded from that analysis. Descriptions of variables used in this analysis are provided in Appendix A.