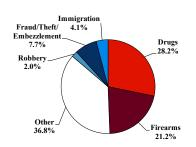
District at a Glance

Southern District of Georgia

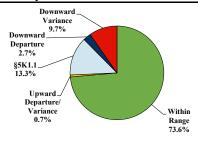
Fiscal Year 2021



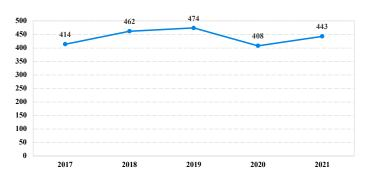
Type of Crime



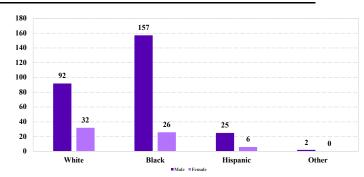
Sentence Imposed Relative to the Guideline Range



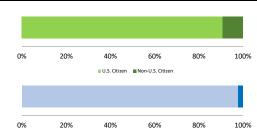
Number of Federal Offenders Over Time



Race and Gender



Citizenship, Guilty Pleas, and Trials



SENTENCING INFORMATION BY TYPE OF CRIME

	.,	. 01 0141.12	Drug		Fraud/Theft	■Plea ■ Trial		Money	
_	TOTAL 443	Immigration 18		Firearms 94	/Embezzle	Robbery 9	Child Porn 9	Laundering 3	All Other
Mean Sentence (months)	53	5	94	62	23	132	97	186	19
Median Sentence (months)	27	1	84	56	12	111	68	140	0
IMPRISONMENT									
Total Receiving Imprisonment	352	18	110	92	28	9	9	3	83
Prison Only	347	18	109	92	26	9	9	3	81
Up to 12 Months	84	15	6	4	8	0	0	0	51
13 to 60 Months	131	3	33	55	15	1	3	1	20
61 to 120 Months	76	0	33	29	3	4	4	0	3
Over 120 Months	56	0	37	4	0	4	2	2	7
Prison and Alternatives	5	0	1	0	2	0	0	0	2
PROBATION									
Total Receiving Probation	57	0	9	2	6	0	0	0	40
Probation Only	53	0	7	2	5	0	0	0	39
Probation and Alternatives	4	0	2	0	1	0	0	0	1
FINE ONLY	34	0	0	0	0	0	0	0	34

Cases with indeterminable sentence terms are excluded from the calculation of the Mean Sentence or Median Sentence category. Sentences greater than 470 months and probation were included in the sentence average computations as 470 months and zero months, respectively. Cases in the Total Receiving Imprisonment, Total Receiving Probation, and Fine Only categories total 100 percent of all cases. Cases missing information required for a specific analysis were excluded from that analysis. Descriptions of variables used in this analysis are provided in Appendix A.