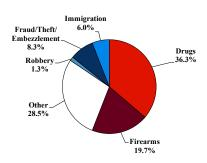
District at a Glance

Middle District of Georgia

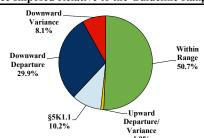
Fiscal Year 2021



Type of Crime

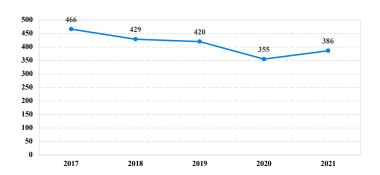


Sentence Imposed Relative to the Guideline Range

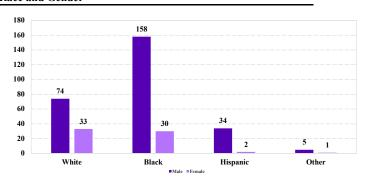


SENTENCING INFORMATION BY TYPE OF CRIME

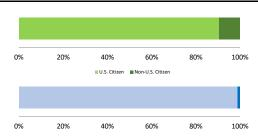
Number of Federal Offenders Over Time



Race and Gender



Citizenship, Guilty Pleas, and Trials



			Drug	3	Fraud/Theft	The Thu		Money	
_	TOTAL 386	Immigration 23	Trafficking 135	Firearms 76	/Embezzle	Robbery 5	Child Porn 5	Laundering 1	All Other 109
Mean Sentence (months)	53	7	84	66	16	60	105		22
Median Sentence (months)	30	5	60	60	7	72	108		0
IMPRISONMENT									
Total Receiving Imprisonment	299	23	128	73	22	5	5	1	42
Prison Only	298	23	128	73	21	5	5	1	42
Up to 12 Months	48	17	7	2	7	0	0	0	15
13 to 60 Months	131	6	56	34	13	2	1	1	18
61 to 120 Months	77	0	34	33	1	3	3	0	3
Over 120 Months	42	0	31	4	0	0	1	0	6
Prison and Alternatives	1	0	0	0	1	0	0	0	0
PROBATION									
Total Receiving Probation	56	0	7	3	9	0	0	0	37
Probation Only	52	0	6	2	9	0	0	0	35
Probation and Alternatives	4	0	1	1	0	0	0	0	2
FINE ONLY	31	0	0	0	1	0	0	0	30

Cases with indeterminable sentence terms are excluded from the calculation of the Mean Sentence or Median Sentence category. Sentences greater than 470 months and probation were included in the sentence average computations as 470 months and zero months, respectively. Cases in the Total Receiving Imprisonment, Total Receiving Probation, and Fine Only categories total 100 percent of all cases. Cases missing information required for a specific analysis were excluded from that analysis. Descriptions of variables used in this analysis are provided in Appendix A.