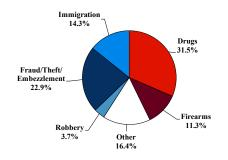
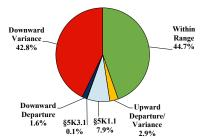
# **District at a Glance** Southern District of Florida Fiscal Year 2021



## **Type of Crime**



## Sentence Imposed Relative to the Guideline Range

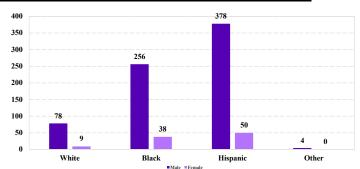


## SENTENCING INFORMATION BY TYPE OF CRIME

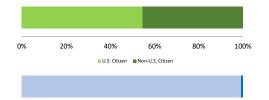
# Number of Federal Offenders Over Time



#### **Race and Gender**



#### Citizenship, Guilty Pleas, and Trials



0%	20%	40%	60%	80%	100%
		- 01	- <b>- T</b> - 1		

			Drug		Fraud/Theft			Money	
	TOTAL	Immigration	Trafficking	Firearms	/Embezzle	Robbery	<b>Child Porn</b>	Laundering	All Other
	813	116	256	92	186	30	18	56	59
Mean Sentence (months)	54	13	71	63	34	95	76	40	99
Median Sentence (months)	36	6	65	41	24	75	70	32	27
IMPRISONMENT									
<b>Total Receiving Imprisonment</b>	762	114	252	89	158	30	18	49	52
Prison Only	725	111	244	86	149	29	17	45	44
Up to 12 Months	119	71	12	6	16	0	0	4	10
13 to 60 Months	351	36	97	50	108	11	6	30	13
61 to 120 Months	173	2	104	19	17	8	7	10	6
Over 120 Months	82	2	31	11	8	10	4	1	15
Prison and Alternatives	37	3	8	3	9	1	1	4	8
PROBATION									
<b>Total Receiving Probation</b>	50	2	4	3	28	0	0	7	6
Probation Only	30	0	0	2	21	0	0	3	4
Probation and Alternatives	20	2	4	1	7	0	0	4	2
FINE ONLY	1	0	0	0	0	0	0	0	1

Cases with indeterminable sentence terms are excluded from the calculation of the Mean Sentence or Median Sentence category. Sentences greater than 470 months and probation were included in the sentence average computations as 470 months and zero months, respectively. Cases in the Total Receiving Imprisonment, Total Receiving Probation, and Fine Only categories total 100 percent of all cases. Cases missing information required for a specific analysis were excluded from that analysis. Descriptions of variables used in this analysis are provided in Appendix A.

SOURCE: U.S. Sentencing Commission, 2017 - 2021 Datafiles, USSCFY17 - USSCFY21.