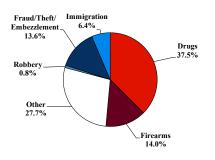
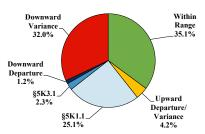
# **District at a Glance** Northern District of Florida Fiscal Year 2021



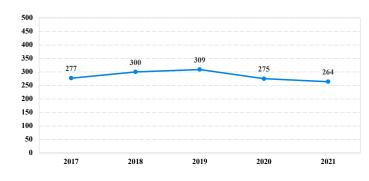


## Sentence Imposed Relative to the Guideline Range

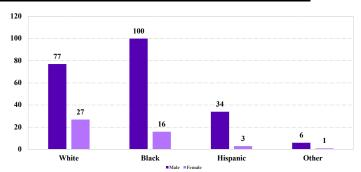


#### SENTENCING INFORMATION BY TYPE OF CRIME

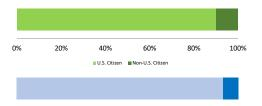
## Number of Federal Offenders Over Time



#### **Race and Gender**



#### Citizenship, Guilty Pleas, and Trials



0%	20% 40%		60%	80%	100%
		Plos	Trial		

	TOTAL	Immigration	Drug Trafficking	Firearms	Fraud/Theft /Embezzle	Plea Trial		Money	
						Robbery	<b>Child Porn</b>	Laundering	All Other
	264	17	95	37	36	2	14	11	52
Mean Sentence (months)	79	11	98	83	18		120	60	96
Median Sentence (months)	40	4	60	72	12		120	58	21
IMPRISONMENT									
<b>Total Receiving Imprisonment</b>	238	17	93	36	27	2	14	11	38
Prison Only	227	17	85	36	25	2	14	11	37
Up to 12 Months	35	11	8	1	7	0	0	0	8
13 to 60 Months	91	6	29	16	16	0	5	7	12
61 to 120 Months	50	0	25	11	2	1	4	4	3
Over 120 Months	51	0	23	8	0	1	5	0	14
Prison and Alternatives	11	0	8	0	2	0	0	0	1
PROBATION									
<b>Total Receiving Probation</b>	23	0	2	1	9	0	0	0	11
Probation Only	21	0	2	1	7	0	0	0	11
Probation and Alternatives	2	0	0	0	2	0	0	0	0
FINE ONLY	3	0	0	0	0	0	0	0	3

Cases with indeterminable sentence terms are excluded from the calculation of the Mean Sentence or Median Sentence category. Sentences greater than 470 months and probation were included in the sentence average computations as 470 months and zero months, respectively. Cases in the Total Receiving Imprisonment, Total Receiving Probation, and Fine Only categories total 100 percent of all cases. Cases missing information required for a specific analysis were excluded from that analysis. Descriptions of variables used in this analysis are provided in Appendix A.

SOURCE: U.S. Sentencing Commission, 2017 - 2021 Datafiles, USSCFY17 - USSCFY21.