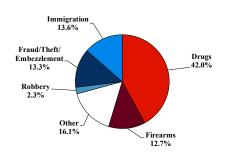
# District at a Glance

## Middle District of Florida

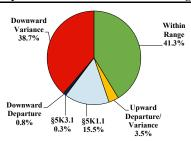
### Fiscal Year 2021



Type of Crime

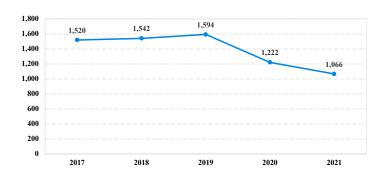


#### Sentence Imposed Relative to the Guideline Range

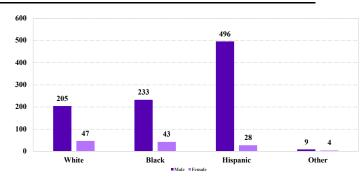


#### SENTENCING INFORMATION BY TYPE OF CRIME

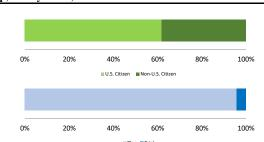
#### **Number of Federal Offenders Over Time**



#### Race and Gender



#### Citizenship, Guilty Pleas, and Trials



			Drug		Fraud/Theft	Piea Inai		Money	
_	TOTAL	Immigration	Trafficking	Firearms	/Embezzle	Robbery	Child Porn	Laundering	All Other
	1,066	145	445	135	142	24	39	19	117
Mean Sentence (months)	79	9	100	81	23	136	122	52	129
Median Sentence (months)	60	6	87	60	12	98	110	37	40
IMPRISONMENT									
<b>Total Receiving Imprisonment</b>	948	125	437	131	82	23	39	16	95
Prison Only	941	125	432	130	81	23	39	16	95
Up to 12 Months	131	84	6	9	15	1	0	2	14
13 to 60 Months	306	41	109	59	49	4	6	7	31
61 to 120 Months	307	0	213	36	14	8	19	6	11
Over 120 Months	197	0	104	26	3	10	14	1	39
Prison and Alternatives	7	0	5	1	1	0	0	0	0
PROBATION									
<b>Total Receiving Probation</b>	117	20	8	4	60	1	0	3	21
Probation Only	79	20	6	3	36	0	0	2	12
Probation and Alternatives	38	0	2	1	24	1	0	1	9
FINE ONLY	1	0	0	0	0	0	0	0	1

Cases with indeterminable sentence terms are excluded from the calculation of the Mean Sentence or Median Sentence category. Sentences greater than 470 months and probation were included in the sentence average computations as 470 months and zero months, respectively. Cases in the Total Receiving Imprisonment, Total Receiving Probation, and Fine Only categories total 100 percent of all cases. Cases missing information required for a specific analysis were excluded from that analysis. Descriptions of variables used in this analysis are provided in Appendix A.