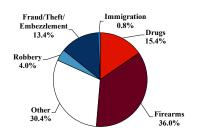
District at a Glance

District of Columbia

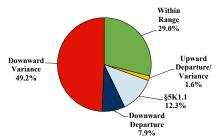
Fiscal Year 2021



Type of Crime

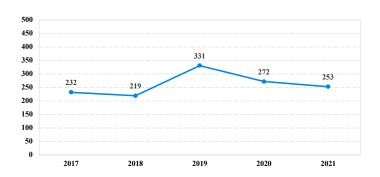


Sentence Imposed Relative to the Guideline Range

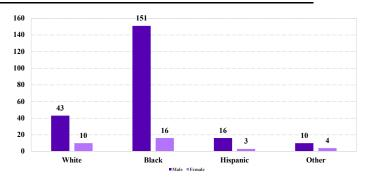


SENTENCING INFORMATION BY TYPE OF CRIME

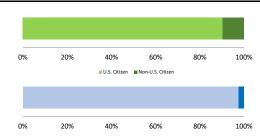
Number of Federal Offenders Over Time



Race and Gender



Citizenship, Guilty Pleas, and Trials



			Drug		Fraud/Theft	Piea Iriai		Money	
_	TOTAL	Immigration		Firearms	/Embezzle	Robbery	Child Porn	Laundering	All Other
	253	2	38	91	34	10	21	12	45
Mean Sentence (months)	38		53	28	20	70	81	42	30
Median Sentence (months)	24		25	24	14	50	71	33	12
IMPRISONMENT									
Total Receiving Imprisonment	228	2	37	88	25	10	21	9	36
Prison Only	215	2	32	86	22	8	21	9	35
Up to 12 Months	33	0	5	11	2	0	0	1	14
13 to 60 Months	142	2	18	70	19	4	8	4	17
61 to 120 Months	27	0	3	5	1	3	10	3	2
Over 120 Months	13	0	6	0	0	1	3	1	2
Prison and Alternatives	13	0	5	2	3	2	0	0	1
PROBATION									
Total Receiving Probation	25	0	1	3	9	0	0	3	9
Probation Only	20	0	1	3	7	0	0	3	6
Probation and Alternatives	5	0	0	0	2	0	0	0	3
FINE ONLY	0	0	0	0	0	0	0	0	0

Cases with indeterminable sentence terms are excluded from the calculation of the Mean Sentence or Median Sentence category. Sentences greater than 470 months and probation were included in the sentence average computations as 470 months and zero months, respectively. Cases in the Total Receiving Imprisonment, Total Receiving Probation, and Fine Only categories total 100 percent of all cases. Cases missing information required for a specific analysis were excluded from that analysis. Descriptions of variables used in this analysis are provided in Appendix A.