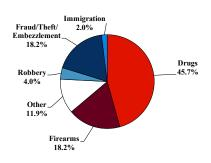
# District at a Glance

## **District of Connecticut**

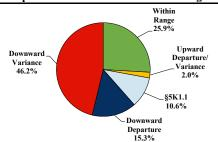
## Fiscal Year 2021



#### Type of Crime

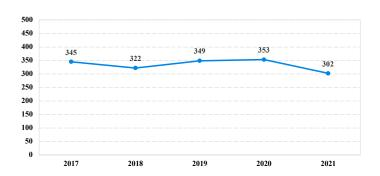


#### Sentence Imposed Relative to the Guideline Range

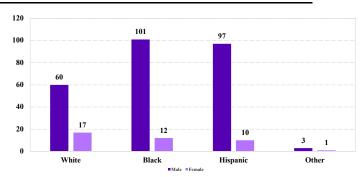


### SENTENCING INFORMATION BY TYPE OF CRIME

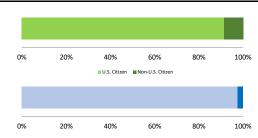
#### **Number of Federal Offenders Over Time**



#### Race and Gender



#### Citizenship, Guilty Pleas, and Trials



			Drug Trafficking	Firearms 55	Fraud/Theft /Embezzle 55	Piea Iriai		Money	
_	TOTAL 302	Immigration 6				Robbery 12	Child Porn 3	Laundering 4	All Other
Mean Sentence (months)	36	6	40	31	16	65	74	32	58
Median Sentence (months)	24	3	32	30	6	41	70	15	19
IMPRISONMENT									
<b>Total Receiving Imprisonment</b>	245	6	121	45	35	11	3	4	20
Prison Only	225	6	110	43	32	10	3	4	17
Up to 12 Months	50	4	20	7	14	1	0	1	3
13 to 60 Months	122	2	60	30	15	5	1	2	7
61 to 120 Months	42	0	25	6	3	2	2	1	3
Over 120 Months	11	0	5	0	0	2	0	0	4
Prison and Alternatives	20	0	11	2	3	1	0	0	3
PROBATION									
<b>Total Receiving Probation</b>	57	0	16	10	20	1	0	0	10
Probation Only	43	0	12	10	12	1	0	0	8
Probation and Alternatives	14	0	4	0	8	0	0	0	2
FINE ONLY	0	0	0	0	0	0	0	0	0

Cases with indeterminable sentence terms are excluded from the calculation of the Mean Sentence or Median Sentence category. Sentences greater than 470 months and probation were included in the sentence average computations as 470 months and zero months, respectively. Cases in the Total Receiving Imprisonment, Total Receiving Probation, and Fine Only categories total 100 percent of all cases. Cases missing information required for a specific analysis were excluded from that analysis. Descriptions of variables used in this analysis are provided in Appendix A.