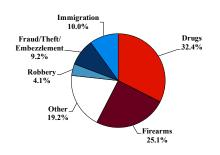
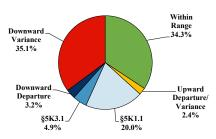
District at a Glance District of Colorado Fiscal Year 2021



Type of Crime

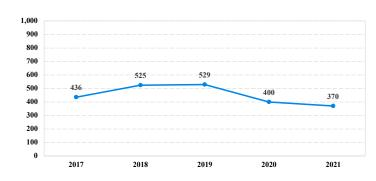


Sentence Imposed Relative to the Guideline Range

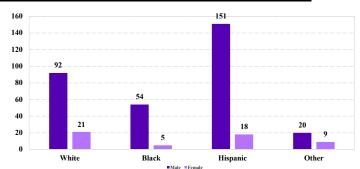


SENTENCING INFORMATION BY TYPE OF CRIME

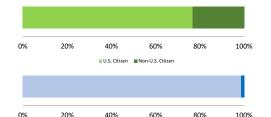
Number of Federal Offenders Over Time



Race and Gender



Citizenship, Guilty Pleas, and Trials



			Drug		Fraud/Theft	Plea Trial		Money	
	TOTAL	Immigration	Trafficking	Firearms	/Embezzle	Robbery	Child Porn	Laundering	All Other
	370	37	119	93	34	15	3	9	60
Mean Sentence (months)	45	23	60	47	22	94	101	20	25
Median Sentence (months)	31	21	51	41	6	96	90	9	12
IMPRISONMENT									
Total Receiving Imprisonment	331	36	114	88	21	15	3	7	47
Prison Only	325	36	113	88	18	14	3	7	46
Up to 12 Months	39	7	8	4	4	0	0	3	13
13 to 60 Months	193	29	57	61	11	4	1	3	27
61 to 120 Months	69	0	34	21	3	5	1	1	4
Over 120 Months	24	0	14	2	0	5	1	0	2
Prison and Alternatives	6	0	1	0	3	1	0	0	1
PROBATION									
Total Receiving Probation	39	1	5	5	13	0	0	2	13
Probation Only	31	1	5	3	10	0	0	2	10
Probation and Alternatives	8	0	0	2	3	0	0	0	3
FINE ONLY	0	0	0	0	0	0	0	0	0

Cases with indeterminable sentence terms are excluded from the calculation of the Mean Sentence or Median Sentence category. Sentences greater than 470 months and probation were included in the sentence average computations as 470 months and zero months, respectively. Cases in the Total Receiving Imprisonment, Total Receiving Probation, and Fine Only categories total 100 percent of all cases. Cases missing information required for a specific analysis were excluded from that analysis. Descriptions of variables used in this analysis are provided in Appendix A.

SOURCE: U.S. Sentencing Commission, 2017 - 2021 Datafiles, USSCFY17 - USSCFY21.