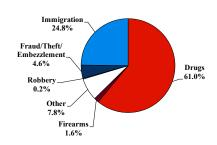
District at a Glance

Southern District of California

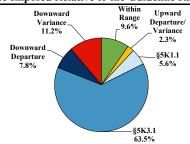
Fiscal Year 2021



Type of Crime

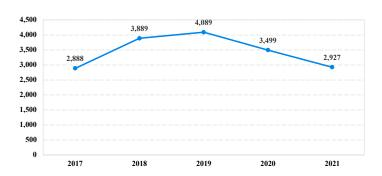


Sentence Imposed Relative to the Guideline Range

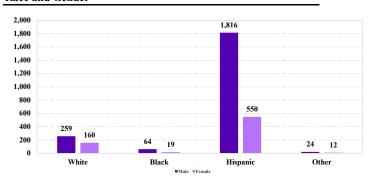


SENTENCING INFORMATION BY TYPE OF CRIME

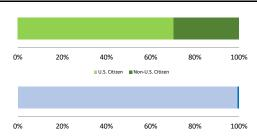
Number of Federal Offenders Over Time



Race and Gender



Citizenship, Guilty Pleas, and Trials



			Drug		Fraud/Theft			Money	
_	TOTAL 2,927	Immigration 726	Trafficking 1,761	Firearms 48	/Embezzle	Robbery 7	Child Porn 16	Laundering 87	All Other 148
Mean Sentence (months)	25	11	32	27	13	56	58	36	7
Median Sentence (months)	18	8	24	24	10	52	54	15	0
IMPRISONMENT									
Total Receiving Imprisonment	2,799	697	1,730	43	115	7	16	81	110
Prison Only	2,581	673	1,568	42	100	7	15	69	107
Up to 12 Months	759	421	173	7	48	0	0	18	92
13 to 60 Months	1,579	244	1,194	32	50	5	8	34	12
61 to 120 Months	213	8	182	3	1	2	7	9	1
Over 120 Months	30	0	19	0	1	0	0	8	2
Prison and Alternatives	218	24	162	1	15	0	1	12	3
PROBATION									
Total Receiving Probation	128	29	31	5	19	0	0	6	38
Probation Only	91	21	17	4	11	0	0	2	36
Probation and Alternatives	37	8	14	1	8	0	0	4	2
FINE ONLY	0	0	0	0	0	0	0	0	0

Cases with indeterminable sentence terms are excluded from the calculation of the Mean Sentence or Median Sentence category. Sentences greater than 470 months and probation were included in the sentence average computations as 470 months and zero months, respectively. Cases in the Total Receiving Imprisonment, Total Receiving Probation, and Fine Only categories total 100 percent of all cases. Cases missing information required for a specific analysis were excluded from that analysis. Descriptions of variables used in this analysis are provided in Appendix A.